

AC Servomotors /Linear Motors /Servo Drives



The Preeminent Servo That Revolutionizes Motion Control



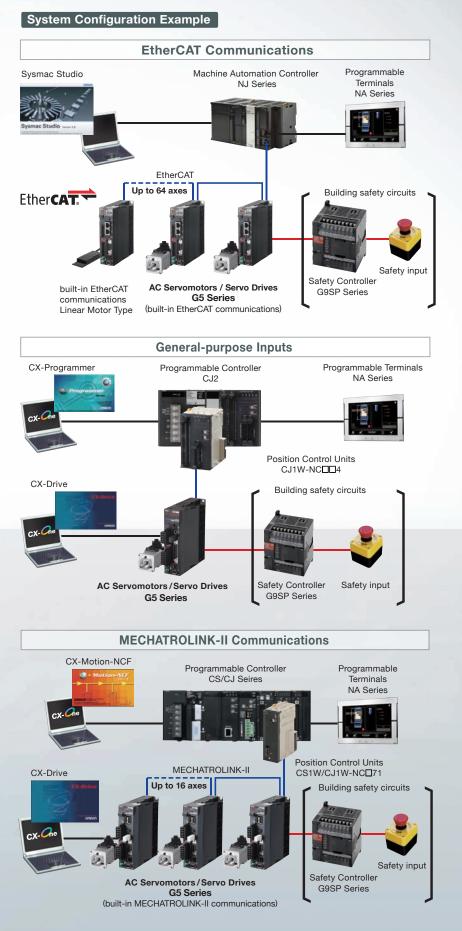
»High Speed and High Precision »International Safety Standards



Higher Throughput and Shorter Tact Time, Plus Improved Machine Safety



Achieve the fastest position control in the industry by combining the G5 with an OMRON Controller.



Sysmac is a trademark or registered trademark of OMRON Corporation in Japan and other countries for OMRON factory automation products.

Windows is either registered trademarks or trademarks of Microsoft Corporation in the United States and/or other countries. EtherCAT® is registered trademark and patented technology, licensed by Beckhoff Automation GmbH, Germany. Other company names and product names in this document are the trademarks or registered trademarks of their respective companies.

The product photographs and figures that are used in this catalog may vary somewhat from the actual products. Microsoft product screen shot(s) reprinted with permission from Microsoft Corporation.

High Speed and High Precision

Provide Tact Time Improvement and Hig

Industry Top-class Tracking Performance

Speed Response Frequency of 2 kHz

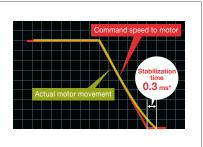
Industry Top class

Speed response is representative of servo system characteristics. In the G5, the industry's fastest response has been achieved at 2 kHz. By improving the speed response by twice compared to previous OMRON models, the stabilization time has been shortened and this contributes to tact time reduction.



Motion control accurately follows commands.Effective for simultaneous control as well as improving tact time.

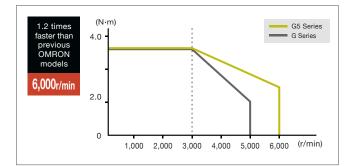
* Combination of R88D-KT01L Servo Drive and R88M-K10030L Servomotor. Example of actual measurements taken with gain adjusted by CX-Drive, with inertia ratio of x3 on ball screw mechanical system.



Reduced Tact Time with Higher Speed

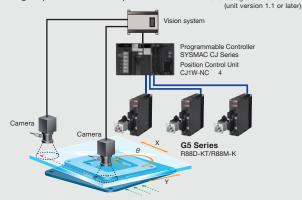
Maximum rotation speed : 6,000 r/min*

The maximum rotation speed of R88M-series Servomotors has increased to 6,000 r/min, resulting in high-speed positioning that can reduce tact time. *Applicable to 100 V/200 V models with 750 W or less.



Example of High-speed/High-precision Application

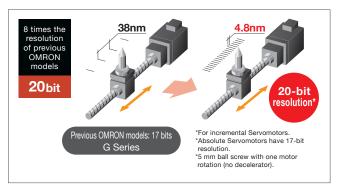
- High-Speed and, High-Precision Position Control Using Camera Compensation
- The pulse output startup time of 0.1 ms enables High-Speed camera compensation. Note: Using a CJ2 CPU Unit



Best Positioning Accuracy

Featuring a 20-bit high-resolution incremental encoder

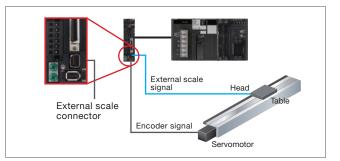
High-precision positioning can be achieved with the built-in encoder, 8 times the resolution of previous OMRON models at 20 bits.



High-precision Positioning

Fully Closed Loop Control Is a Standard Feature

High-precision and high-response positioning can be realized without being affected by temperature changes by determining the position using direct feedback of the control position from the external scale, to enable using fully closed loop control without options. (The external scale connector terminal is a standard feature.)



Safety

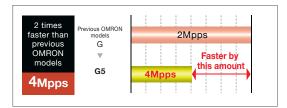
h Accuracy

Safety Motion Control That Provides Safety and Reliability

High-speed and High-precision Positioning

Pulse input response frequency: 4 Mpps

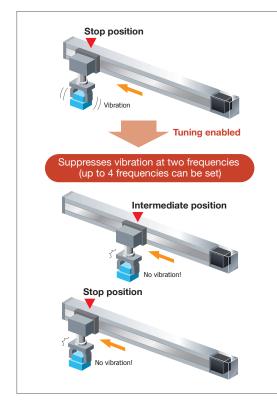
The Servo Drive response to command pulses is 4 Mpps, twice that of previous OMRON models. Response delays are thus reduced enabling high-speed and high-precision positioning.



Ideal for Applications That Require High Accuracy

Improved vibration control function

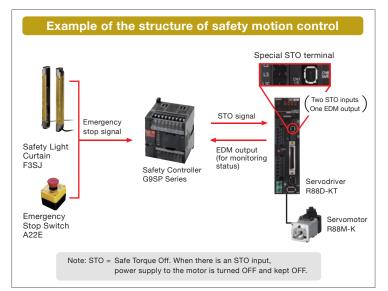
With the vibration control function, if the tip of the device is vibrating, the vibration frequency can be set to remove the vibration. It can also be used to suppress vibration resulting from starting and stopping the device, allowing precise movement.



Conforms to the Latest International Standards

Safety and Productivity

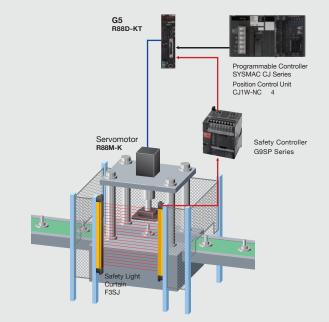
The G5 was the first to acquire international standard IEC 61800-5-2 (STO) for motion control in the industry within Japan. It also conforms to the European Directives ISO 13849-1(PLc,d) * and EN 61508 (SIL2). Safety control circuits can be constructed with the Servo Drive, delivering both safety and productivity.



* Refer to General Specification of Servo Drive for the compliance of international standards.

Safety Motion Application Example

• Safety interlocks can be controlled by combining a Safety Light Curtain and Safety Motion Control.



Easy Adjustment and Reduce works to

Complete Support from Setup to Maintenance

Software

How to Select Required Support Software for Your Controller


The required Support Software depends on the Controller to connect. Please check the following table when purchasing the Support Software.

Item	Omron Machine Automation Controller System	Omron PLC System
Controller	NJ-series	CS, CJ, CP, and other series
AC Servomotor/Drives	 G5-series EtherCAT Communications (Unit version 2.1 or later reccomended) EtherCAT Communications Linear Motor 	G5-series • EtherCAT Communications • EtherCAT Communications Linear Motor • General-purpose input type(PulseTrain or Analog inputs) • MECHATROLINK-II Communications
	Automation Software Sysmac Studio	FA Integrated Tool Package CX-One
Software	The Sysmac Studio provides an integrated development environment to set up, program, debug, and maintain NJ-series Controllers and other Machine Automation Controllers, as well as EtherCAT slaves.	The CX-Drive software allows you to set, transfer, and compare Servo Drive parameters, to perform trial operation and adjustments, and to monitor and trace operation. CX-Drive is bundled in CX-One.
	Setting, adjustment, monitoring/tracing with the Servo Drive can be done via an EtherCAT network.	<connecting drive="" method="" servo="" the="" with=""> - Direct connection with the Servo Drive.</connecting>
	<connecting drive="" method="" servo="" the="" with=""> - Connection via the NJ</connecting>	- Connection via a PLC (possible with the Servo Drive with built-in EtherCAT communications function)

Simple Gain Adjustment

Quickly adjust the gain using a wizard.

The autotuning feature provided with the CX-Drive makes it easy to adjust the Servo Drive gain. You can use a wizard to complete gain adjustment in approximately five minutes or less per axis simply by selecting the machine configuration and entering the target set time.





Sysmac Studio

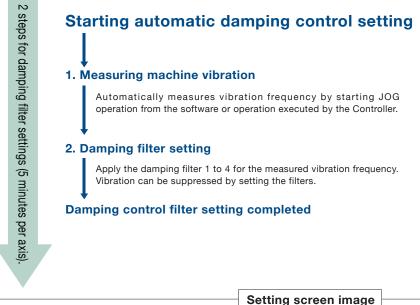


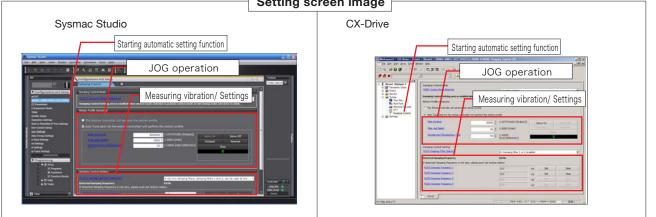


Automatic damping control setting

Settings for damping control for the axis at the tip of the machine in a short time

Automatic damping control setting function is useful to execute damping control for Servo Drives. Manual settings will not be necessary. JOG operation, measuring vibration and parameter settings can be made on one screen.





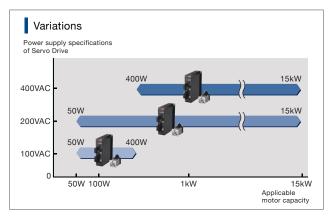



Easy Adjustment and Reduce works to System Start-up

Globalization

Lineup of 400VAC Servomotors

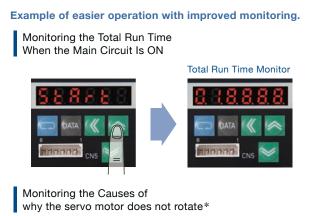
Servomotors are available for 100VAC, 200VAC, and 400VAC. And they conform to international safety standards for easy application anywhere worldwide.





Reduced Work with Increased Monitor Functions

Monitoring for preventive maintenance have been improved.



A function has been provided that monitors the causes of why the Servo motor does not move even though a rotation command has been sent.

* Supported by the Servo Drive Analog/Pulse train type only.

Flexible cable pull-out direction

Direct conenctors for power cable, encoder cable, and brake cable connection.

In case that user creates motor cables, cable pull-out direction can be changed by 180 degree. (Refer to G5 Series User's manual (Cat,No. I571/I572) for the information about applicable motor capacity and connection method).

If you use cables provided by Omron, cable pull-out direction is limited to only one direction.



Side by side installation to save space

Possible to install multiple drivers side by side.



*Drivers with 750W or less capacity only There are usage limitations including ambient temperature and load rate. Refer to G5 Series User's manual (Cat.No. 1571/1572) for detailed information.

Servomotors Conform to IP67

(Excluding through-shaft parts, connector pins of Servomotor Connector and connector pins of Encoder Connector)

The power cable and encoder cable also conform to IP67 *Applicable to 3 to 20m cables of 100V/200V models with 750W or less. The Servomotor provides IP67 protection, enhancing resistance to the environment.



Reduced Stabilization Time by Suppressing Vibration

60% cogging torque reduction (compared to previous G models)

Motor torque variation is reduced due to a 60% reduction in the cogging torque, resulting in high-precision positioning. This enables smooth operation at low speeds.

Lineup of Linear Motors to Achieve Higher Speed and Higher Precision

Inherited functions and performance of G5 series with EtherCAT communications

EtherCAT

Linear motors joined the lineup and the following functions of G5 series achieve higher speed and higher precision.


- * High-speed communication via EtherCAT communications at 100 Mbps * Autotuning for simple adjustment
- * Useful damping control function to improve device quality
- * Safety function STO (Safe Torque Off)



Selectable motors suitable for device

Iron-core motor type and ironless motor type

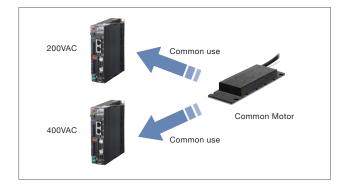
You can choose between compact and high-thrust iron-core motor type and cogging-free ironless motor type with excellent speed stability



Power supply voltage sharing iron-core motor

Using the same Iron-core motor for 200VAC/400VAC

Iron-core motor type The same motor can be used for 200VAC and 400VAC. The same maintenance parts for motors can be used regardless of device and user.



Reduced tact time with higher speed

Higher speed by direct drive

Significantly higher speed than ball screws contributes to make G5 series suitable for faster device application and reduce tact time. Maximum speed 16 m/s*

* This value is for R88L-EC-GW0309 200VAC motor. It is limited by power supply voltage, model, linear guide, linear scale, and load.

High-precision positioning

Available with various linear scales

High-precision and high-speed positioning Maximum speed at 0.01 μm of scale resolution for serial communications: 4 m/s*

* This value is for Servo Drive. It is limited by the scale specifications. Available linear scale

Serial communications (incremental/absolute), phase A/B/Z pulse type

Quick setup

Automatic setup

Automatic setup for motor parameters by selecting the motor. A wizard helps set the scale direction, magnetic pole, or current gain automatically.



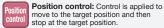
The optimum combination can be found from a v model variations to handle various applications.

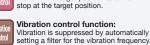
Servo Drive Variations G5 Series EtherCAT Compatible Servo Drives EtherCAT Compatible Servo Drives Linear Motor Type Servo Drives Pulse/analog inputs MECHATROLINK-II Compatible Servo Drives R88D-KN -ECT R88D-KN -ECT-L R88D-KT R88D-KN -ML2 E. E 100VAC ingle-phase ingle-phase Single-phas ingle-pha ower supply Single/ Three-phas Single/ Single/ 200VAC Three-phase Three-phase 400VAC Three-phas Three-pha 53 N 58 N 96 N 117 N 400 W 48 N 160 N 175 N 50 W 400 W 50 W 100VAC Single-26.5 N 48 N 53 N phase Motor Single/ 117 N 900 1 1.5 W kW kW 160 N 175 N 400 W 750 W 200VAC 200 400 W 96 N 750 W 900 W 200 W Capacity/Force Three-phase Three 2 kW 11 kW 15 kW 6 kW 7.5 kW 3 kW 4 kW 7.5 kW 2 kW phase 750 W 1 kW 600 W 750 W 1 kW 400 W 900 W 750 W 900 W 900 W 1.5 kW 600 W 1 kW Three 400VAC 608 N 48 N 96 N phase 7.5 kW 3 kW 4 kW 5 kW 4 kW 4.5 kW 5 kW 6 kW 7.5 kW 11 kW 15 kW 2 kW 3 kW 4 kW 4.5 kW 5 kW 6 kW 11 kW 2 kW 15 kW Command type FCT ECT мі : Speed Torque Torque control Speed Torque control beed Forque Speed Control modes Control mode switching Tuning Vibration control <u>UTO</u> 32 AUT(32 Autotuning tunctions Realtime autotuning Conforms to international fety safety standards Fully Fully closed Servo Drive **Torque limits** funct 1NC 20 Encoder output ons Internal set speeds *1. Two limits. *2. Two adaptive filters and two notch filters.

Refer to Ordering Information for details on combining Drives and Servomotors.



ECT





Adaptive filter: The machine load inertia is calculated in realtime and the result is used to automatically set the optimum gain

ECT: EtherCAT high-speed Servo communications motion network.



Internal set speeds: Speed control according to the internal set speed that is set for the parameter. Up to 8 internal set speeds can be selected.



Speed control: Control is applied to peed ontrol change the linear or rotational speed. For example, speed control is used for applications such as turning grindstones, controlling welding speeds, and controlling feeding speeds.

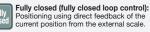
Autotuning: This function AUTO automatically sets an appropriate gain based on the rigidity setting of the machine load; 32 levels of rigidity settings are possible. 32

Safety function: Conforms to IEC 61800-5-2 (STO), EN ISO 13849-1: 2008 (PLc,d), ISO 13849-1: 2006(PLc,d) and EN 61508 (SIL2). Analog: The speed and torque are input to the Servo as analog signals

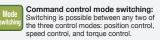




Absolute output: When the Controller power supply is turned ON, the Controller reads the Servo absolute position data to restore the absolute position.



ML2: MECHATROLINK-II high-speed Servo communications motion network. (See note.)





Incremental output: When the controller power supply is turned ON, operation is always started from the origin. A 20-bit resolution is provided on models with incremental outputs.

Torque limit: Switching is possible between the first torque limit and the second torque limit to limit the Servomotor output torque.

ariety of functions and

		Series AC Servo	motor				G5 Series	Linear Motor			
	Servomotors with EtherCAT Compatible, General-purpose inputs and MECHATROLINK-II Compatible Servomotors						Servomotors with EtherCAT Compatible, General-purpose inputs			Servomotors with E	EtherCAT Compatible
	R88M-k							R88L-EC-FW-	R88L-EC-GW-		
									Concerne and		
Motor type		Cylinder type –				۰.					
Rated speed	1000r/min	2000r/min			١.		Motor type	Iron-core	Ironless		
50W			INC	20			26.5N		Iron less		
100W			ABS	INC 20			48N	Iron core			
200W			ABS	INC 20			53N		Iron less		
400W		ABS INC 20	ABS	INC 20			58N		Iron less		
600W		ABS INC 20]				80N		Iron less		
750W			ABS	INC 20			96N	Iron core			
900W	ABS INC 20						117N		Iron less		
1kW		ABS INC 20	ABS	INC 20		<u>ا</u>	160N	Iron core			
1.5kW		ABS INC 20	ABS	INC 20		near M	175N		Iron less		
2kW	ABS INC 20	ABS INC 20	ABS	INC 20		otor Fc	232N		Iron less		
3kW	ABS INC 20	ABS INC 20	ABS	INC 20		orce	240N	Iron core			
4kW		ABS INC 20	ABS	INC 20			320N	Iron core			
4.5kW	ABS						348N		Iron less		
5kW		ABS INC 20	ABS	INC 20			608N	Iron core			
6kW	ABS						760N				
7.5kW		ABS *									
11kW											
15kW											
	Rated speed Sow 100w 200w 400w 600w 750w 100w 100w 200w 100w 100w	Rated speed 1000r/min 50W 1000r/min 100W	Rated speed 1000r/min 2000r/min 50WV 2000r/min 2000r/min 100W	Rated speed 1000r/min 2000r/min 300 50W	Rated speed 1000r/min 2000r/min 3000r/min 50W Image: Speed Image: Speed<	Rated speed 1000r/min 2000r/min 3000r/min 50W I.000r/min I.000r/min IIII IIIIIIIIIIIIIIIIIIIIIIIIIIIIIIII	Rated speed 1000r/min 2000r/min 3000r/min 50W 1000r/min 2000r/min 3000r/min 100W	Rated speed 1000r/min 2000r/min 3000r/min Motor type Sow 1000r/min 2000r/min 3000r/min 120 4800 1000w 1000r/min 1000r	Raidd speed 1000//min 2000//min 3000//min Middr type Iron-core S0W Image: 1000 //min Image: 10		

Functions

ABS INC

Iron core

absolute/Incremental output: The Servomotor can be switched between an absolute output and an Incremental output. When an absolute output is selected and the Controller power supply is turned ON, the Controller reads the Servo absolute position data to restore the absolute position. A-17bit resolution is provided on model with an absolute output and an incremental output.



Incremental output: When the controller power supply is turned ON, operation is always started from the origin. A 20-bit resolution is provided on models with incremental outputs.

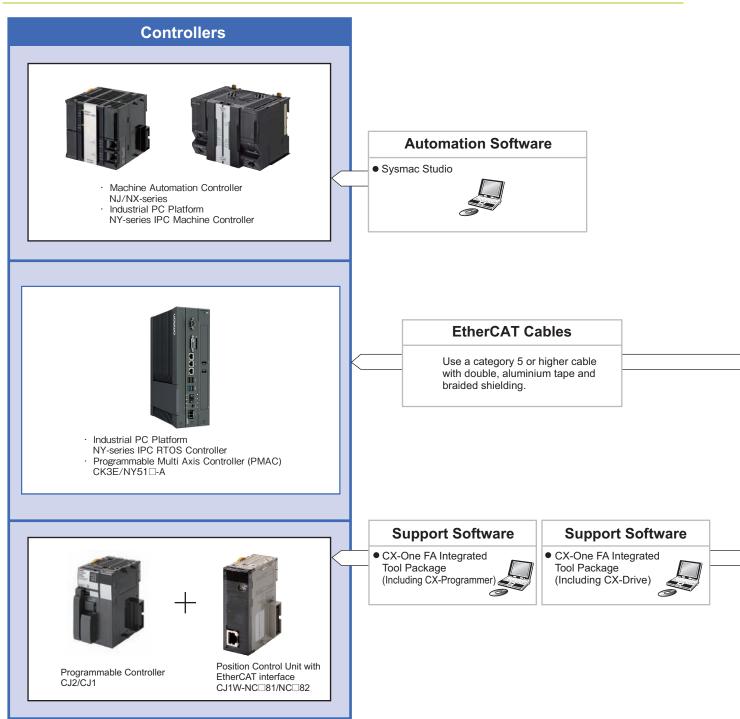
Iron-core: Coil units consist of cores and coils. Compact and high-thrust type.

lron less

Ironless: Coil units do not include a core. Cogging-free type with excellent speed stability.

G5 Series AC Servomotor/Servo Drives with built-in EtherCAT Communications **R88M-K/R88D-KND-ECT**

System Configuration



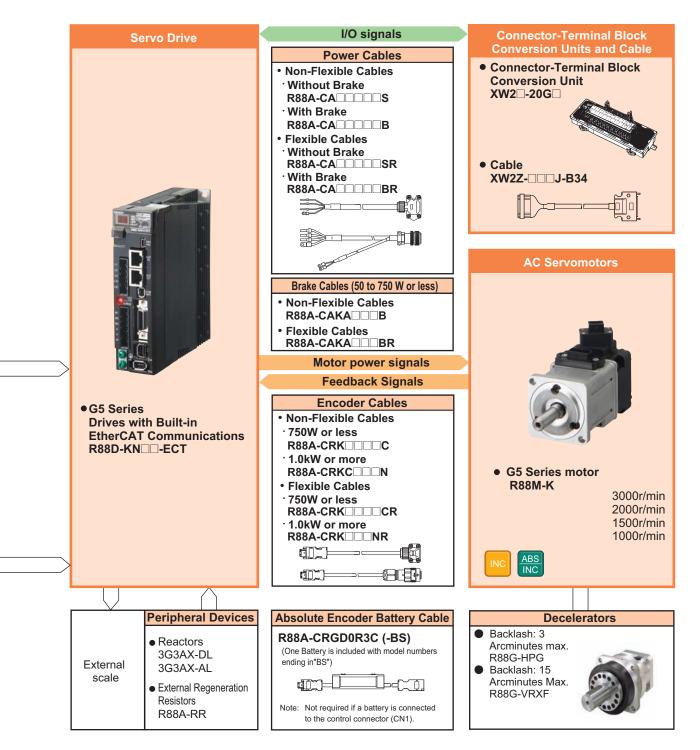
Note: PMAC is an abbreviation for Programmable Multi Axis Controller.

A-2

High-Speed and High-Precision G5 Series EtherCAT Communications with the Controller

- High-accuracy positioning with fully-closed control.
- Servo Drives for 400VAC globally widens applicable systems and environment, including large-scale equipment.
- Safe design and Safe Torque Off (STO) function.
- Vibration can be suppressed in acceleration/deceleration even in low-rigidity mechanical systems.

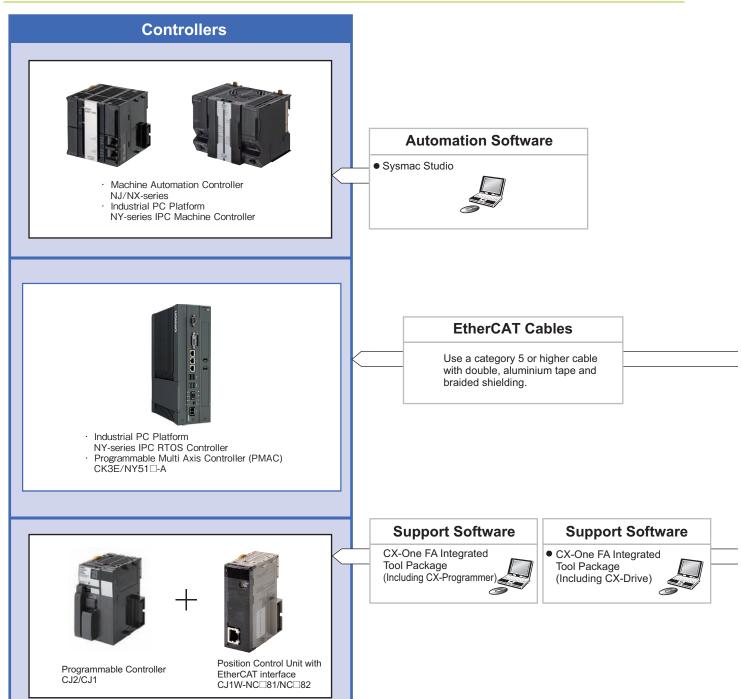




G5 Series Linear Motor/Servo Drives with built-in EtherCAT Communications Linear Motor Type

R88L-EC/R88D-KND-ECT-L

System Configuration

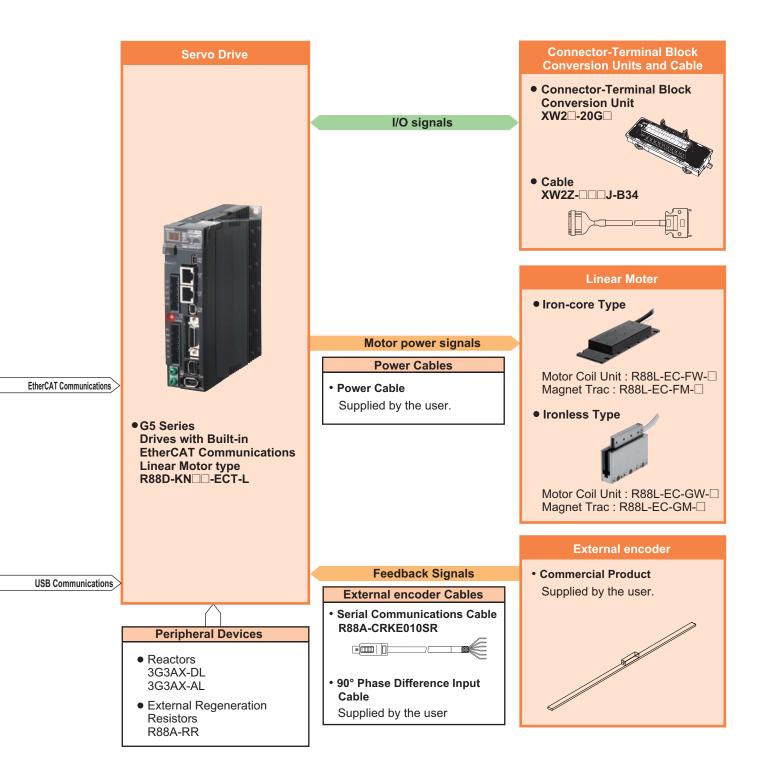


Note: PMAC is an abbreviation for Programmable Multi Axis Controller.

Linear Motor for Higher-speed and Higher-precision

- Inherited functions and performance of G5 series and EtherCAT communications achieve high-speed and high-precision positioning.
- Lineup of compact and high-thrust iron-core motor type and cogging-free ironless motor type with excellent speed stability.
- Same Iron-core motor type for 200V AC and 400V AC.
- Quick setup by automatic setup function.

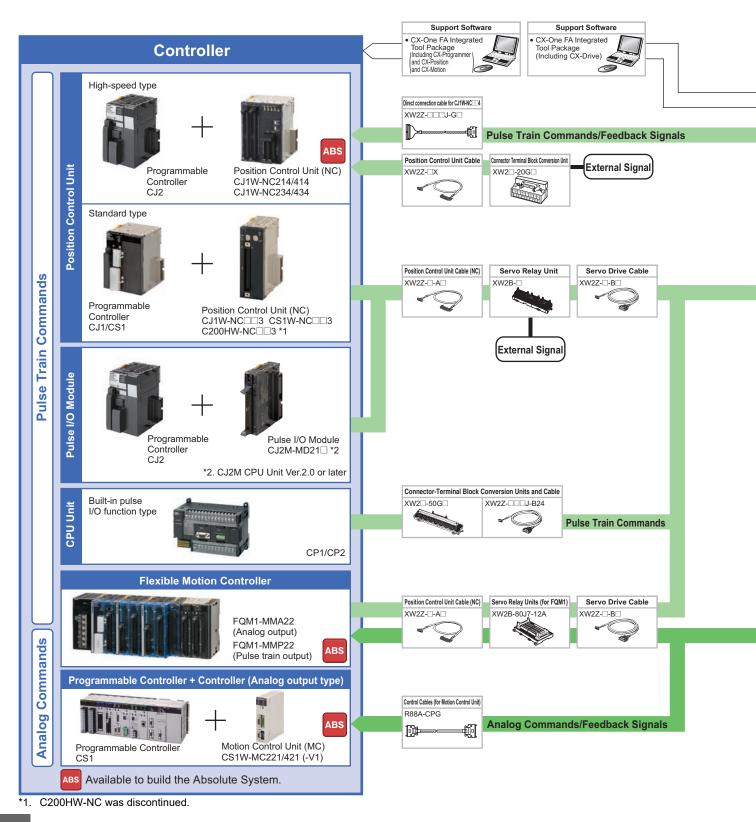




G5-series AC Servomotors/Servo Drives with General-purpose Pulse Train or Analog Inputs

R88M-K/R88D-KT

System Configuration



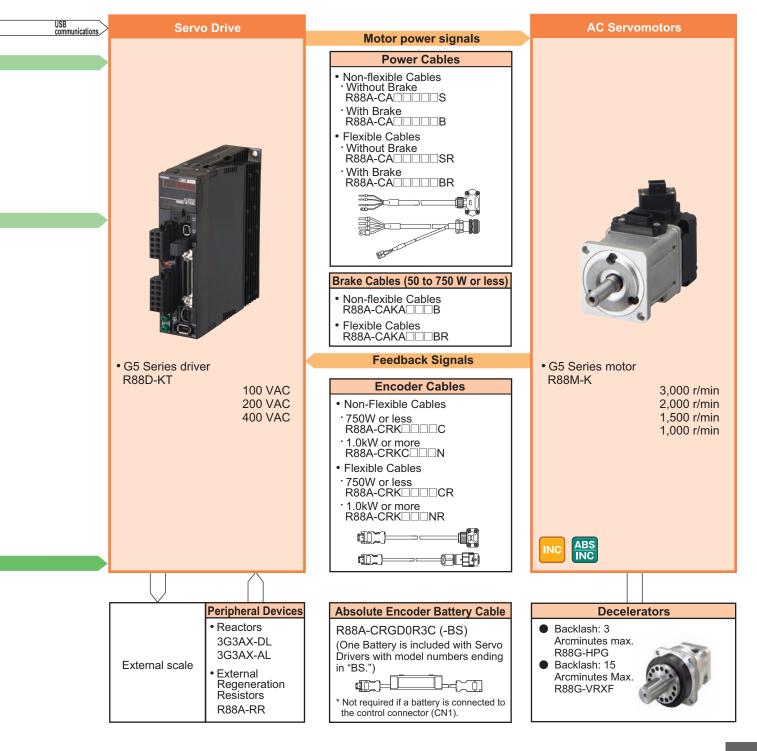
A-6

AC Servomotor/Drive G5-series

The Preeminent Servo That Revolutionizes Motion Controll

- Industry Top-class Tracking Performance. Speed Response Frequency of 2 kHz.
- Best Positioning Accuracy*. Featuring a 20-bit high-resolution incremental encoder. *8 times the resolution of previous OMRON models
- High-precision Positioning. Fully Closed Loop Control Is a Standard Feature.
 Conformation of Standard Feature.
- Conforms to the Latest International Standards. Safety and Productivity.
- Globalization. Lineup of 400 VAC Servomotors.

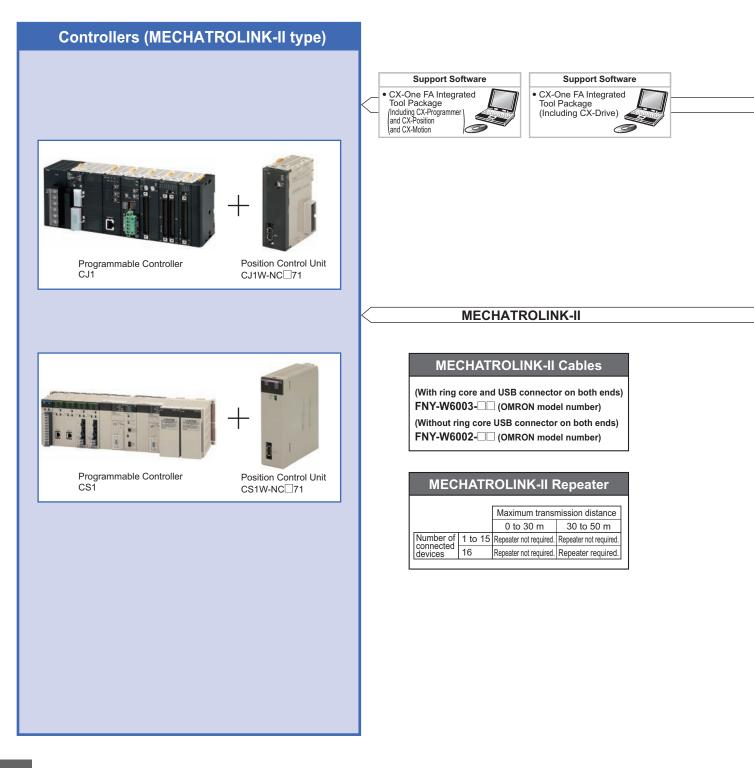




G5-series AC Servomotors/Servo Drives with Built-in MECHATROLINK-II Communications

R88M-K/R88D-KN🗆-ML2

System Configuration



AC Servomotor/Drive G5-series

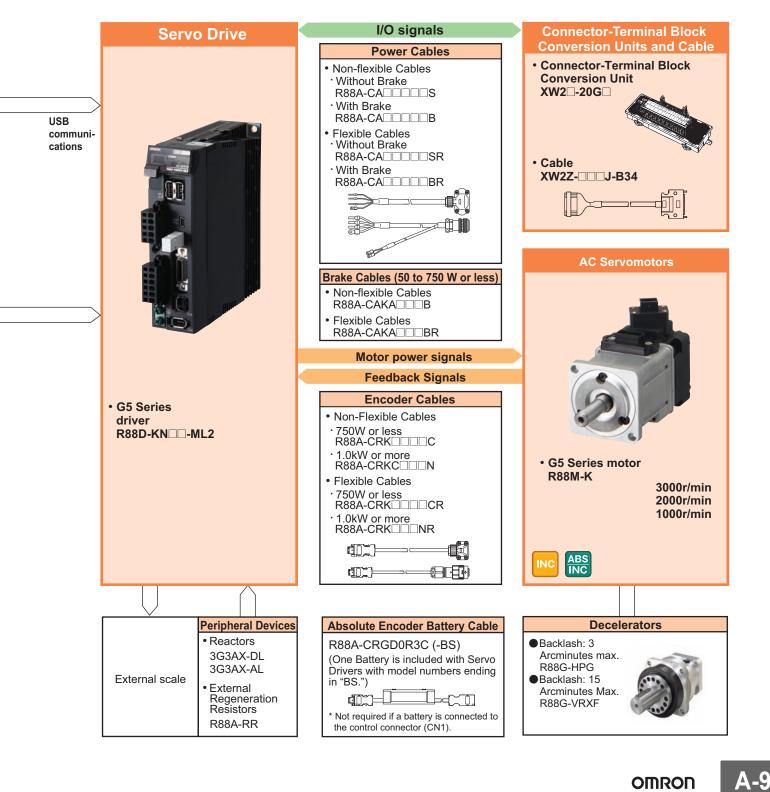
High-Speed and High-Precision G5 Series MECHATROLINK-II Communications with the Controller

 Data transfer using MECHATROLINK-II Communications:

All control data that can be interfaced between the Servo Driver and the Controller is transmitted using data communications. This enables maximizing the Servomotor performance without restricting the transmission performance of the control signals.

 Having a communications module built into the Servo Driver significantly saves space in the control panel.





AC Servomotor/Drive G5-series

MEMO

1 1 1	1	 	 	 	1	 		 				 			 	
r	, 	' 	1	, г – – – –	1 1	' 	r	י ר		1	r	ı 	 , 1 1	- 	ı ı	'
1 1 1	1	1 1 1	1 1 1	 	1	1 1 1		1 1 1				 		 	 	1 1 1
<u>!</u>	i	¦	;	<u> </u>	¦	¦		<u> </u>					 	<u>-</u>	'	¦ ·
1 1 1	1	1 1 1	1 1 1	 	1	1 1 1		1 1 1				 		 	 	1 1 1
L	L	' '	!	L		'	L	L		<u> </u>	L	!	 	L	!	' ·
1 1 1	1	1 1 1	1 1 1	 	1	1 1 1		1 1 1				 		 	 	1 1 1
⊧ – – – – I	I− − − − I	 	1 I	⊢ – – – – I	I I	 	• •	⊢ – – – – I	 	4	+ I	I I	 	⊢ – – – – I	I I	
1 1 1	1 1 1	1 1 1	1 1 1		1 1 1	1 1 1		1 1 1								1 1 1
ī I	r I	, ,	i	r I	 	, !	r I	г !	 	 	r I	 	 i i I	 '	ı I	, ·
1 1 1	1	1 1 1	1 1 1	 	1	1 1 1		1 1 1				 			 	1 1 1
 	 			 	' 			 	 			· 			· 	
1 1 1	1 1 1	1 1 1	1 1 1		1 1 1	1 1 1		 								1 1 1
 I I	 	 	 - -	 	 	 		 	 	 	 	 	 	 	 	
। । ⊧ = = = =	i i i	 	 	 ⊨ = = = =	i i 1	 	 	 ⊨	 	 	 	 	 	। । ⊨	 	
1 1	1 1	I I	I I	I I	1 1	I I		I I		I I		I I	I I	1	I I	I I
ı ı r	1 	1 1 1	י י ז =	і і г	1 1 1	 	 	י י ר	 	 	 	ı ı ı	 		 	
1 1	1	1 1	1 1	I I	1	1 1		1 1				I I	, , , , ,	1	I I	1 1
: 		 	 		!	 		 	 			 	 		 	
1 1	1	1 1	1 1	I I	1	1 1		1 1				I I	, , , , ,	1	I I	1 1
 	 	 	 !		 	 		 	 	 		 	 		 	
1 1	1	1 1	1 1	I I	1	1 1		1 1				I I	, , , , ,	1	I I	1 1
। ⊧ = = = = ।	 	 	 	 	 	 	 	 	 	 4 	 	 	 	 	 	
I I	1 1	I I	I I		1 1	I I		 		I I		 	I I	 		I I
r	 	 	, ,	 	 	 	 	 	 		 	 	 	 	 	 ·
I I	1 1	I I	I I	I I	1 1	I I		I I				I I	I I		I I	I I
¦		 	<u> </u>	<u> </u>		 		<u> </u>				 	 		 = = = = = 	
I I	1 1	I I	I I		1 1	I I		I I					I I	 		I I
L		! !	J I I	L 	! !	! ! !	L	L 	 	J	L 	 	 	L 	! ! !	! !
I I	i I	I I	I I	I I	i I	I I		I I				 	I I	 	 	I I
+ 	 	 	+ 	⊨ – – – – I	 	 	+ = = = = 	⊨ – – – – I I	 	4	+ 	 	 		 	=
I I	1 1 1 1	I I	I I	I I	1	I I	1	I I	1	, , , ,	1	r F	I I	1	I I	I I
			1	г			r				r		 	 	· 	1 1 1
!	L	'	!		!	'			'			'	 !		!	'
1 1 1	- - - - - - - - - - - - - - - - - - -	1 1 1	1 1 1	 	1 1 1	1 1 1		1 1 1				1 	 		 	1 1 1
															 	'
1 1 1		1 1 1	1 1 1	1 1 1	1 1 1	1 1 1		1 1 1				 	 	 	 	1 1 1
																ı ı ·
1 1 1	 	1 1 1	1 1 1	I I I	1 1 1	1 1 1		1 1 1				I I I		 	I I I	1 1 1
r = = = =		1 = = = = =	1	F			r = = = =	r					 1 1			ı
I İ	1 1 1	i İ	i İ	I I	i i	i İ		I I				I I	ı ı		 	1 1 1
<u> </u>	 	 	<u> </u>	<u> </u> = = = =	 =	 		<u> </u>				 	 	<u>-</u>		
1 1 1	1 1 1	1 1 1	1 1 1	1 1 1	1 1 1	1 1 1						 	 	1	 	1 1 1
L	 			L						J			 !		 	
1 1 1	1 1 1	1 1 1	1 1 1	 	1 1 1	1 1 1		1 1 1				1 1 1		 	 	1 1 1
	•	•	•		•	•		•							•	•

Ordering Information

Product name	AC Servomotors / Linear Motors / Servo Drives G5-series	
Interpreting Mod	del Numbers	B-2
■AC Serve ■AC Serve ■Linear M ■Understa	o Drive Rotary Motor Type Model Numbers o Drive Linear Motor Type Model Numbers omotor Model Numbers lotor Model Numbers anding Decelerator Model Numbers sh = 3' Max./Backlash = 15' Max.)	
Table of AC Serv	vomotor Variations	B-5
Ordering Inform	nation	B-6
Ether(Linea Gener	ves CAT Communications r Motor with built-in EtherCAT communications ral-purpose Inputs IATROLINK-II Communications	B-6
	tors	
	s (Backlash = 3' Max./Backlash = 15' Max.)	
	and Cables	
■Connect (Non-t	ion Cables (Power Cables, Brake Cables, Encoder Cables) flexible Cables) ble Cables)	
■Commur ●For Mi		
■Peripher (Externa ■Support	I Regeneration Resistors, Reactors, Mounting Brackets)	
Combination tak	ble	B-25
■AC Serve ■Linear M ■Controlle	o Drive and Servomotor Combinations omotor and Decelerator Combinations lotor and AC Servo Drive Linear Motor Type Combinations er Combinations ombinations	
Related Manuals	s	B-37
As a Sysmac Device, t	the G5-series AC Servomotor/Servo Drive with Built-in EtherCAT Comm	unications

As a Sysmac Device, the G5-series AC Servomotor/Servo Drive with Built-In EtherCAT Communications is designed to provide optimal functionality and enhanced operability when used in conjunction with a Machine Automation Controller such as NJ series and the automation software Sysmac Studio. Sysmac Device is a generic term for OMRON control devices such as an EtherCAT Slave, designed with unified communications specifications and user interface specifications.

When connecting a Servo Drive to the NJ5 series Machine Automation Controller, it is recommended that you use the Servo Drive with Built-in EtherCAT Communications, R88D-KN - ECT, with unit version 2.1 or later.

AC Servomotor/Drive G5-series

Interpreting Model Numbers

AC Servo Drive Rotary Motor Type Model Numbers

R88D-K N 01 H -ECT (5)

(2) (3) (4) (1)

No	Item	Symbol	Specifications
(1)		G5-se	eries Servo Drive
(2)		Т	Analog input/Pulse train input type
(2)	Drive Type	N	Communication type
		A5	50 W
		01	100 W
		02	200 W
		04	400 W
		06	600 W
	Maximum	08	750 W
(2)	Applicable	10	1 kW
(3)	Servomotor	15	1.5 kW
	Capacity	20	2 kW
		30	3 kW
		40	4 kW
		50	5 kW
		75	7.5 kW
		150	15 kW
		L	100 VAC
(4)	Power Supply Voltage	Н	200 VAC
	voltage	F	400 VAC
		Blank	General-purpose Inputs
(5)	Network type	-ML2	MECHATROLINK-II Communications
		-ECT	EtherCAT Communications

AC Servo Drive Linear Motor Type Model Numbers

R88D-K N 01 H -ECT -L

(2) (3) (4) (1) (5) (6)

No	Item	Symbol	Specifications				
(1)		G5-series Servo Drive					
(2)	Drive Type	Ν	Communication type				
		01	100 W				
		02	200 W				
		04	400 W				
	Maximum	06	600 W				
(3)	(3) Applicable	Applicable Linear Motor	08	750 W			
	Capacity	10	1 kW				
		15	1.5 kW				
		20	2 kW				
		30	3 kW				
		L	100 VAC				
(4)	Power Supply Voltage	Н	200 VAC				
	t chage	F	400 VAC				
(5)	Network type	-ECT	EtherCAT Communications				
(6)	Motor type	-L	Linear Motor				

AC Servomotor Model Numbers R88M-K 🗆 750 30 H -BO S2

	(1)	(2) (3)	(4)	(5)	(6)				
No	Item	Symbol			Specific	ations				
(1)		G5-se	G5-series Servomotor							
(2)	Motor Type	Blank			Cylinde	er type				
		050			50	W				
		100			100	W				
		200			200	W				
		400			400	W				
		600			600	W				
		750			750	W				
		900			900	W				
		1K0			1 k	W				
(2)	Servomotor	1K5			1.5	kW				
(3)	Capacity	2K0			2 k	W				
		3K0			3 k	W				
		4K0			4 k	W				
		4K5			4.5	kW				
		5K0			5 k	W				
		6K0	6 kW							
		7K5			7.5	κW				
		11K0			11 k	W				
		15K0			15 k	W				
		10			1,000	r/min				
(4)	Rated Rotation	15			1,500	r/min				
(4)	Speed	20			2,000	r/min				
		30			3,000	r/min				
		F			nental en ns)	coder INC				
		н	200 V (with i specif	ncrem	nental en ns)	coder INC				
(5)	Applied Voltage	L			nental en ns)	coder INC				
(5)	Applied Voltage	С		AC (w ute en icatior	coder	ABS/INC				
		т		AC (wi ute en icatior	coder	ABS/INC				
		s	absolu	AC (w ute en icatior	coder	ABS/INC				
		Blank			Straigh	t shaft				
(6)	Option	В			With b	orake				
(6)	Option	0			With oi	l seal				
		S2		٧	Nith key	and tap				

Note: INC incremental encoder: 20bit

ABS/INC incremental encoder: 17bit, absolute encoder: 17bit

(5)

Linear Motor ●Iron-core linear motor Motor Coil Unit

R88L-EC	-FW	-03	03	-A	NP	С
(1)	(2)	(3)	(4)	(5)	(6)	(7)

No	Item	Symbol	Specifications				
(1)	G5-series Linear Motor						
(2)	Part Type	FW	Iron-core type Motor Coil Unit				
		03	30mm				
(3)	Effective Magnet Width	06	60mm				
	Width	11	110mm				
		03	3-coil				
		06	6-coil				
(4)	Coil Model	09	9-coil				
		12	12-coil				
		15	15-coil				
(5)	Version	А	Ver.A				
(6)	Connector	NP	Not Provided				
(7)	Туре	С	Compact type				

Magnet Trac

R88L-EC -FM -03 096 -A

(1) (2)

(3) (4)

No	Item	Symbol	Specifications				
(1)	G5-series Linear Motor						
(2)	Part Type	FM	Iron-core type Magnet Trac				
		03	30mm				
(3)	(3) Effective Magnet Width	06	60mm				
		11	110mm				
		096	96mm				
		144	144mm				
(4)	Magnet Trac Unit Length	192	192mm				
		288	288mm				
		384	384mm				
(5)	Version	A	Ver.A				

●Ironless linear motor Motor Coil Unit

R88L-EC -GW -03 03 -A NP S (1)

No	Item	Symbol	Specifications					
(1)		G5-series Linear Motor						
(2)	Part Type	GW	Ironless type Motor Coil Unit					
		03	30mm					
(3)	Effective Magnet Width	05	50mm					
	WIGHT	07	70mm					
		03	3-coil					
(4)	Coil Model	06	6-coil					
		09	9-coil					
(5)	Version	А	Ver.A					
(6)	Connector	NP	Not Provided					
(7)	Туре	S	Standard type					

Magnet Trac

(1)

R88L-EC -GM -03 090 -A (2)

(3)

(4) (5)

No	Item	Item Symbol S						
(1)		G5-series Linear Motor						
(2)	Part Type	GM	Ironless type Magnet Trac					
		03	30mm					
(3)	Effective Magnet Width	05	50mm					
		07	70mm					
		090	90mm					
			114	114mm				
		120	120mm					
		126	126mm					
(4)	Magnet Trac Unit	168	168mm					
(4)	Length	171	171mm					
		210	210mm					
		390	390mm					
		456	456mm					
		546	546mm					
(5)	Version	А	Ver.A					

Understanding Decelerator Model Numbers (Backlash = 3' Max./Backlash = 15' Max.)

Refer to the Decelerators in Ordering Information for motor capacity and decelerator combinations.

Backlash = 3' Max.

$\frac{\mathsf{R88G-HPG}}{(1)} \frac{\mathsf{14A}}{(2)} \frac{\mathsf{05}}{(3)} \frac{\mathsf{100}}{(4)} \frac{\mathsf{S}}{(5)} \frac{\mathsf{B}}{(6)} \frac{\mathsf{J}}{(7)}$

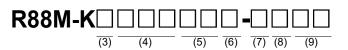
Backlash = 15' Max.

$\frac{\mathsf{R88G-VRXF}}{(1)} \xrightarrow[(2)]{0} \frac{\mathsf{09}}{(3)} \xrightarrow[(4)]{100} \frac{\mathsf{C}}{(5)} \xrightarrow[(6)]{7}$

No	Item	Symbol	Specifications
(1)	Decelera	ator for Sei	vomotors Backlash = 3' Max.
		11B	□40
		14A	□60
(2) Flange Siz Number	Flange Size	20A	□90
(2)	Number	32A	□120
		50A	□170
		65A	□230
		05	1/5
		09	1/9
		11	1/11
(3)	Gear Ratio	20	1/20
(3)	Geal Ralio	21	1/21
		25	1/25
	-	33	1/33
		45	1/45
		050	50 W
		100	100 W
		200	200 W
		400	400 W
		750	750 W
	Applicable	900	900 W
(4)	Servomotor	1K0	1 kW
	Capacity	1K5	1.5 kW
		2K0	2 kW
		3K0	3 kW
		4K0	4 kW
		4K5	4.5 kW
		5K0	5 kW
		Blank	3,000-r/min cylindrical servomotors
(5) Motor	Motor Type	S	2,000-r/min cylindrical servomotors
		Т	1,000-r/min cylindrical servomotors
(6)	Backlash	В	Backlash = 3' Max
(7)	Option	Blank	Straight shaft
(')	Орион	J	With key and tap

No	Item	Symbol	Specifications
(1)			ator for Servomotor 15 Arcminutes max.
		05	1/5
(2)	Gear Ratio	09	1/9
(2)	Gear Ralio	15	1/15
		25	1/25
		В	□52
(3)	Flange Size Number	С	□78
	Number	D	□98
		100	50 W, 100 W
(4)	Applicable	200	200 W
(4)	Servomotor Capacity	400	400 W
		750	750 W
(5)	Backlash	С	Backlash = 15' Max
(6)	Option	J	With key and tap

Table of AC Servomotor Variations



(3)	(4)	(5)				(6)			(7)	(8	5)	(9)
					A	pplied	Voltag	е		With I	orake /				
	Applicable		Model	INC	INC	INC	ABS	ABS	ABS	Withou	it brake	Model: oil s		Shaft	type
Туре	Servomotor	Rotation speed	Model	400	200	100	400	200	100	-	В	0113	ca15		
	Capacity			F	н	L	с	т	s	Blank	With brake	Blank	0	Blank	S2
	50 W		R88M-K05030 *1		\checkmark			\checkmark		\checkmark	\checkmark	\checkmark	\checkmark	\checkmark	\checkmark
	100 W	-	R88M-K10030		\checkmark	\checkmark		\checkmark	\checkmark	\checkmark	\checkmark	\checkmark	\checkmark	\checkmark	\checkmark
	200 W	-	R88M-K20030		\checkmark	\checkmark		\checkmark	\checkmark	\checkmark	\checkmark	\checkmark	\checkmark	\checkmark	\checkmark
	400 W	-	R88M-K40030		\checkmark	\checkmark		\checkmark	\checkmark	\checkmark	\checkmark	\checkmark	\checkmark	\checkmark	\checkmark
	750 W		R88M-K75030	\checkmark	\checkmark		\checkmark	\checkmark		\checkmark	\checkmark	\checkmark	\checkmark	\checkmark	\checkmark
	1 kW	3,000 r/min	R88M-K1K030	\checkmark	\checkmark		\checkmark	\checkmark		\checkmark	\checkmark	\checkmark	\checkmark	\checkmark	\checkmark
	1.5 kW		R88M-K1K530	\checkmark	\checkmark		\checkmark	\checkmark		\checkmark	\checkmark	\checkmark	\checkmark		\checkmark
	2 kW		R88M-K2K030	\checkmark	\checkmark		\checkmark	\checkmark		\checkmark	\checkmark	\checkmark	\checkmark		\checkmark
	3 kW		R88M-K3K030	\checkmark	\checkmark		\checkmark	\checkmark		\checkmark	\checkmark	\checkmark	\checkmark	\checkmark	\checkmark
	4 kW		R88M-K4K030	\checkmark	\checkmark		\checkmark	\checkmark		\checkmark	\checkmark	\checkmark	\checkmark		\checkmark
	5 kW		R88M-K5K030	\checkmark	\checkmark		\checkmark	\checkmark		\checkmark	\checkmark	\checkmark	\checkmark		\checkmark
	400 W		R88M-K40020	\checkmark			\checkmark			\checkmark	\checkmark	\checkmark	\checkmark	\checkmark	\checkmark
	600 W		R88M-K60020	\checkmark			\checkmark			\checkmark	\checkmark	\checkmark	\checkmark	\checkmark	\checkmark
Cylinder	1 kW		R88M-K1K020	\checkmark	\checkmark		\checkmark	\checkmark		\checkmark	\checkmark	\checkmark	\checkmark		\checkmark
	1.5 kW		R88M-K1K520	\checkmark	\checkmark		\checkmark	\checkmark		\checkmark	\checkmark	\checkmark	\checkmark		\checkmark
	2 kW		R88M-K2K020	\checkmark	\checkmark		\checkmark	\checkmark		\checkmark	\checkmark	\checkmark	\checkmark	\checkmark	\checkmark
	3 kW	2,000 r/min	R88M-K3K020	\checkmark	\checkmark		\checkmark	\checkmark		\checkmark	\checkmark	\checkmark	\checkmark	\checkmark	\checkmark
	4 kW		R88M-K4K020	\checkmark	\checkmark		\checkmark	\checkmark		\checkmark	\checkmark	\checkmark	\checkmark		\checkmark
	5 kW		R88M-K5K020	\checkmark	\checkmark		\checkmark	\checkmark		\checkmark	\checkmark	\checkmark	\checkmark	\checkmark	\checkmark
	7.5 kW		R88M-K7K515 *2				\checkmark	\checkmark		\checkmark	\checkmark	\checkmark	\checkmark	\checkmark	\checkmark
	11 kW		R88M-K11K015 *2				\checkmark	\checkmark		\checkmark	\checkmark	\checkmark	\checkmark		\checkmark
	15 kW		R88M-K15K015 *2				\checkmark	\checkmark		\checkmark	\checkmark	\checkmark	\checkmark	\checkmark	\checkmark
	900 W		R88M-K90010	\checkmark	\checkmark		\checkmark	\checkmark		\checkmark	\checkmark	\checkmark	\checkmark	\checkmark	\checkmark
	2 kW		R88M-K2K010	\checkmark	\checkmark		\checkmark	\checkmark		\checkmark	\checkmark	\checkmark	\checkmark	\checkmark	\checkmark
	3 kW	1,000 r/min	R88M-K3K010	\checkmark	\checkmark		\checkmark	\checkmark		\checkmark	\checkmark	\checkmark	\checkmark	\checkmark	\checkmark
	4.5 kW		R88M-K4K510				\checkmark	\checkmark		\checkmark	\checkmark	\checkmark	\checkmark	\checkmark	\checkmark
	6 kW		R88M-K6K010				\checkmark	\checkmark		\checkmark	\checkmark	\checkmark	\checkmark	\checkmark	\checkmark
Blank: Cylinder type	example 030: 30 W 100: 100 W 1K0: 1 kW	10: 1,000 r/min 20: 2,000 r/min 30: 3,000 r/min		H: 200 L: 100 C: 400 T: 200	VAC (wi VAC (wi VAC (wi VAC (wi VAC (wi VAC (wi VAC (wi	th increr th incren th absol th absol	mental e nental er ute enco ute enco	ncoder) ncoder) oder) AE der) AB	INC INC S/INC S/INC	Blank: Withou brake B: 24 VD With b	С	Blank: Withou seals O: With seals		Blank: Straigh S2: With ke tap	

S: 100 VAC (with absolute encoder) ABS *1. R88M-K05030H-□, R88M-K05030T-□, can be used for Power Supply Voltage of 100/200VAC. *2. The rated speed is 1,500 r/min.

Ordering Information

AC Servo Drives EtherCAT Communications

Specif	ications	
Power Model Supply Voltage	Applicable Servomotor Capacity	Model
	50 W	R88D-KNA5L-ECT
Single-phase	100 W	R88D-KN01L-ECT
100 VAC	200 W	R88D-KN02L-ECT
	400 W	R88D-KN04L-ECT
	100 W	R88D-KN01H-ECT
Single- phase/three- phase 200 VAC	200 W	R88D-KN02H-ECT
	400 W	R88D-KN04H-ECT
	750 W	R88D-KN08H-ECT
	1 kW	R88D-KN10H-ECT
	1.5 kW	R88D-KN15H-ECT
Three-phase 200 VAC	2 kW	R88D-KN20H-ECT
	3 kW	R88D-KN30H-ECT
	5 kW	R88D-KN50H-ECT
	7.5 kW	R88D-KN75H-ECT
	15 kW	R88D-KN150H-ECT
	600 W	R88D-KN06F-ECT
	1 kW	R88D-KN10F-ECT
Three-phase 400 VAC	1.5 kW	R88D-KN15F-ECT
	2 kW	R88D-KN20F-ECT
	3 kW	R88D-KN30F-ECT
	5 kW	R88D-KN50F-ECT
	7.5 kW	R88D-KN75F-ECT
	15 kW	R88D-KN150F-ECT

General-purpose Inputs (Analog input/Pulse train input type)

Specif	ications	
Power Supply Voltage	Applicable Servomotor Capacity	Model
	50 W	R88D-KTA5L
Single-phase 100 VAC	100 W	R88D-KT01L
	200 W	R88D-KT02L
	400 W	R88D-KT04L
	100 W	R88D-KT01H
Single- phase/three- phase 200 VAC	200 W	R88D-KT02H
	400 W	R88D-KT04H
	750 W	R88D-KT08H
	1 kW	R88D-KT10H
	1.5 kW	R88D-KT15H
Three-phase 200 VAC	2 kW	R88D-KT20H
	3 kW	R88D-KT30H
	5 kW	R88D-KT50H
	7.5 kW	R88D-KT75H
	15 kW	R88D-KT150H
	600 W	R88D-KT06F
Three-phase 400 VAC	1 kW	R88D-KT10F
	1.5 kW	R88D-KT15F
	2 kW	R88D-KT20F
	3 kW	R88D-KT30F
	5 kW	R88D-KT50F
	7.5 kW	R88D-KT75F
	15 kW	R88D-KT150F

Linear Motor with built-in EtherCAT communications

Specif	ications	
Power Supply Voltage	Applicable Servomotor Capacity	Model
.	100 W	R88D-KN01L-ECT-L
Single-phase 100 VAC	200 W	R88D-KN02L-ECT-L
	400 W	R88D-KN04L-ECT-L
Single- phase/three- phase 200 VAC	100 W	R88D-KN01H-ECT-L
	200 W	R88D-KN02H-ECT-L
	400 W	R88D-KN04H-ECT-L
	750 W	R88D-KN08H-ECT-L
	1 kW	R88D-KN10H-ECT-L
	1.5 kW	R88D-KN15H-ECT-L
	600 W	R88D-KN06F-ECT-L
Three-phase 400 VAC	1 kW	R88D-KN10F-ECT-L
	1.5 kW	R88D-KN15F-ECT-L
	2 kW	R88D-KN20F-ECT-L
	3 kW	R88D-KN30F-ECT-L

MECHATROLINK-II Communications

Specif	ications	
Power Supply Voltage	Applicable Servomotor Capacity	Model
	50 W	R88D-KNA5L-ML2
Single-phase	100 W	R88D-KN01L-ML2
100 VAC	200 W	R88D-KN02L-ML2
	400 W	R88D-KN04L-ML2
	100 W	R88D-KN01H-ML2
Single	200 W	R88D-KN02H-ML2
Single- phase/three- phase 200 VAC	400 W	R88D-KN04H-ML2
	750 W	R88D-KN08H-ML2
	1 kW	R88D-KN10H-ML2
	1.5 kW	R88D-KN15H-ML2
	2 kW	R88D-KN20H-ML2
Three-phase 200 VAC	3 kW	R88D-KN30H-ML2
200 1710	5 kW	R88D-KN50H-ML2
	600 W	R88D-KN06F-ML2
Three-phase 400 VAC	1 kW	R88D-KN10F-ML2
	1.5 kW	R88D-KN15F-ML2
	2 kW	R88D-KN20F-ML2
	3 kW	R88D-KN30F-ML2
	5 kW	R88D-KN50F-ML2

AC Servomotors

<Cylinder Type> 3,000-r/min servomotors

Rotatio	on speed Enco	der Option	
	INC	C Without key	
3,000	D r/min ABS/	INC With key	
			•
	Specifications		Model
			With incremental encoder
	1	D. C. J	Straight shaft with key and tap
	Voltage	Rated output	Without oil seals
		50 W	R88M-K05030H-S2
	100 V	100 W	R88M-K10030L-S2
		200 W	R88M-K20030L-S2
		400 W	R88M-K40030L-S2
		50 W	R88M-K05030H-S2
		100 W	R88M-K10030H-S2
		200 W	R88M-K20030H-S2
		400 W	R88M-K40030H-S2
		750 W	R88M-K75030H-S2
Without brake	200 V	1 kW	R88M-K1K030H-S2
it br		1.5 kW	R88M-K1K530H-S2
hou		2 kW	R88M-K2K030H-S2
Vit		3 kW	R88M-K3K030H-S2
		4 kW	R88M-K4K030H-S2
		5 kW	R88M-K5K030H-S2
		750 W	R88M-K75030F-S2
		1 kW	R88M-K1K030F-S2
		1.5 kW	R88M-K1K530F-S2
	400 V	2 kW	R88M-K2K030F-S2
		3 kW	R88M-K3K030F-S2
		4 kW	R88M-K4K030F-S2
		5 kW	R88M-K5K030F-S2
		50 W	R88M-K05030H-BS2
	100 V	100 W	R88M-K10030L-BS2
		200 W	R88M-K20030L-BS2
		400 W	R88M-K40030L-BS2
		50 W	R88M-K05030H-BS2
		100 W	R88M-K10030H-BS2
		200 W 400 W	R88M-K20030H-BS2 R88M-K40030H-BS2
	200 V	750 W 1 kW	R88M-K75030H-BS2 R88M-K1K030H-BS2
ake.	200 V	1.5 kW	R88M-K1K530H-BS2
With brake		2 kW	R88M-K2K030H-BS2
Wit		2 kW	R88M-K3K030H-BS2
		4 kW	R88M-K4K030H-BS2
		5 kW	R88M-K5K030H-BS2
		750 W	R88M-K75030F-BS2
		1 kW	R88M-K1K030F-BS2
		1.5 kW	R88M-K1K530F-BS2
	400 V	2 kW	R88M-K2K030F-BS2
		3 kW	R88M-K3K030F-BS2
		4 kW	R88M-K4K030F-BS2
		5 kW	R88M-K5K030F-BS2
Nete	lote: Modele wit		

Note	: Models w	vith oil	seals	are also	available.

Rotation speed	Encoder	Option
2 000 r/min	INC	Without key
3,000 r/min	ABS/INC	With key

			Model
	Specificat	ions	With incremental encoder
		r	Straight shaft without key
	Voltage	Rated output	Without oil seals
		50 W	R88M-K05030H
	100 V	100 W	R88M-K10030L
		200 W	R88M-K20030L
		400 W	R88M-K40030L
	200 V 400 V	50 W	R88M-K05030H
		100 W	R88M-K10030H
		200 W	R88M-K20030H
		400 W	R88M-K40030H
e		750 W	R88M-K75030H
Without brake		1 kW	R88M-K1K030H
utb		1.5 kW	R88M-K1K530H
tho		2 kW	R88M-K2K030H
Š		3 kW	R88M-K3K030H
		4 kW	R88M-K4K030H
		5 kW	R88M-K5K030H
		750 W	R88M-K75030F
		1 kW	R88M-K1K030F
		1.5 kW	R88M-K1K530F
		2 kW	R88M-K2K030F
		3 kW	R88M-K3K030F
		4 kW	R88M-K4K030F
		5 kW	R88M-K5K030F
	100 V	50 W	R88M-K05030H-B
		100 W	R88M-K10030L-B
		200 W	R88M-K20030L-B
		400 W	R88M-K40030L-B
		50 W 100 W	R88M-K05030H-B R88M-K10030H-B
		200 W	R88M-K20030H-B
		400 W	R88M-K40030H-B
		750 W	R88M-K75030H-B
	200 V	1 kW	R88M-K1K030H-B
With brake	200 V	1.5 kW	R88M-K1K530H-B
h br	200 V 400 V	2 kW	R88M-K2K030H-B
Wit		3 kW	R88M-K3K030H-B
		4 kW	R88M-K4K030H-B
		5 kW	R88M-K5K030H-B
		750 W	R88M-K75030F-B
		1 kW	R88M-K1K030F-B
		1.5 kW	R88M-K1K530F-B
		2 kW	R88M-K2K030F-B
		2 kW	R88M-K3K030F-B
		4 kW	R88M-K4K030F-B
		4 KW	R88M-K5K030F-B
		5 KW	

AC Servomotor/Drive G5-series

tation speed	Encod	er Option	
000 r/min	INC	Without key	
000 1/11111	ABS/IN	IC With key	
-			Model
Spe	cificatio	ons	With absolute encoder
		Data d	Straight shaft withkey and tap
Vol	tage	Rated output	Without oil seals
		50 W	R88M-K05030T-S2
	†	100 W	R88M-K10030S-S2
10	0 V -	200 W	R88M-K20030S-S2
		400 W	R88M-K40030S-S2
		50 W	R88M-K05030T-S2
		100 W	R88M-K10030T-S2
		200 W	R88M-K20030T-S2
		400 W	R88M-K40030T-S2
		750 W	R88M-K75030T-S2
V 002 V 002 V 002 V	0 V	1 kW	R88M-K1K030T-S2
		1.5 kW	R88M-K1K530T-S2
3		2 kW	R88M-K2K030T-S2
Kit		3 kW	R88M-K3K030T-S2
		4 kW	R88M-K4K030T-S2
		5 kW	R88M-K5K030T-S2
		750 W	R88M-K75030C-S2
		1 kW	R88M-K1K030C-S2
		1.5 kW	R88M-K1K530C-S2
40	0 V	2 kW	R88M-K2K030C-S2
		3 kW	R88M-K3K030C-S2
		4 kW	R88M-K4K030C-S2
		5 kW	R88M-K5K030C-S2
		50 W	R88M-K05030T-BS2
10	o v 🚽	100 W	R88M-K10030S-BS2
	· _	200 W	R88M-K20030S-BS2
		400 W	R88M-K40030S-BS2
		50 W	R88M-K05030T-BS2
		100 W	R88M-K10030T-BS2
		200 W	R88M-K20030T-BS2
		400 W	R88M-K40030T-BS2
		750 W	R88M-K75030T-BS2
20	0 V	1 kW	R88M-K1K030T-BS2
2		1.5 kW	R88M-K1K530T-BS2
With brake		2 kW	R88M-K2K030T-BS2
	-	3 kW	R88M-K3K030T-BS2
		4 kW	R88M-K4K030T-BS2
		5 kW	R88M-K5K030T-BS2
	_	750 W	R88M-K75030C-BS2
		1 kW	R88M-K1K030C-BS2
		1.5 kW	R88M-K1K530C-BS2
40	0 V	2 kW	R88M-K2K030C-BS2
		3 kW	R88M-K3K030C-BS2
		4 kW	R88M-K4K030C-BS2
		5 kW	R88M-K5K030C-BS2 are also available.

 Rotation speed
 Encoder
 Option

 3,000 r/min
 INC
 Without key

 ABS/INC
 With key

			Model
Specifications		ions	With absolute encoder
			Straight shaft without key
	Voltage	Rated output	Without oil seals
		50 W	R88M-K05030T
	400.14	100 W	R88M-K10030S
	100 V	200 W	R88M-K20030S
		400 W	R88M-K40030S
		50 W	R88M-K05030T
		100 W	R88M-K10030T
		200 W	R88M-K20030T
		400 W	R88M-K40030T
		750 W	R88M-K75030T
ake	200 V	1 kW	R88M-K1K030T
t br		1.5 kW	R88M-K1K530T
Without brake		2 kW	R88M-K2K030T
Wit		3 kW	R88M-K3K030T
-		4 kW	R88M-K4K030T
		5 kW	R88M-K5K030T
		750 W	R88M-K75030C
		1 kW	R88M-K1K030C
	400 V	1.5 kW	R88M-K1K530C
		2 kW	R88M-K2K030C
		3 kW	R88M-K3K030C
		4 kW	R88M-K4K030C
		5 kW	R88M-K5K030C
	100 V	50 W	R88M-K05030T-B
		100 W	R88M-K10030S-B
		200 W	R88M-K20030S-B
		400 W	R88M-K40030S-B
		50 W	R88M-K05030T-B
		100 W	R88M-K10030T-B
		200 W	R88M-K20030T-B
		400 W	R88M-K40030T-B
		750 W	R88M-K75030T-B
ke	200 V	1 kW	R88M-K1K030T-B
brake		1.5 kW	R88M-K1K530T-B
Vith		2 kW	R88M-K2K030T-B
8		3 kW	R88M-K3K030T-B
		4 kW	R88M-K4K030T-B
		5 kW	R88M-K5K030T-B
		750 W	R88M-K75030C-B
		1 kW	R88M-K1K030C-B
		1.5 kW	R88M-K1K530C-B
	400 V	2 kW	R88M-K2K030C-B
		3 kW	R88M-K3K030C-B
		4 kW	R88M-K4K030C-B
		5 kW	R88M-K5K030C-B

2,000-r/min servomotors

Rotation speed	Encoder	Option
0.000 r/min	INC	Without key
2,000 r/min	ABS/INC	With key

			Model	
Specifications			With incremental encoder	
			Straight shaft with key and tap	
	Voltage	Rated output	Without oil seals	
		1 kW	R88M-K1K020H-S2	
		1.5 kW	R88M-K1K520H-S2	
	200 V	2 kW	R88M-K2K020H-S2	
	200 V	3 kW	R88M-K3K020H-S2	
		4 kW	R88M-K4K020H-S2	
ake		5 kW	R88M-K5K020H-S2	
Without brake		400 W	R88M-K40020F-S2	
nor		600 W	R88M-K60020F-S2	
Vit	400 V	1 kW	R88M-K1K020F-S2	
-		1.5 kW	R88M-K1K520F-S2	
		2 kW	R88M-K2K020F-S2	
		3 kW	R88M-K3K020F-S2	
		4 kW	R88M-K4K020F-S2	
		5 kW	R88M-K5K020F-S2	
	200 V	1 kW	R88M-K1K020H-BS2	
		1.5 kW	R88M-K1K520H-BS2	
		2 kW	R88M-K2K020H-BS2	
		3 kW	R88M-K3K020H-BS2	
		4 kW	R88M-K4K020H-BS2	
e		5 kW	R88M-K5K020H-BS2	
brał		400 W	R88M-K40020F-BS2	
With brake		600 W	R88M-K60020F-BS2	
3		1 kW	R88M-K1K020F-BS2	
	400 V	1.5 kW	R88M-K1K520F-BS2	
	400 V	2 kW	R88M-K2K020F-BS2	
		3 kW	R88M-K3K020F-BS2	
		4 kW	R88M-K4K020F-BS2	
		5 kW	R88M-K5K020F-BS2	
Note:	Models wi	th oil seals	are also available.	

Note: Models with oil seals are also available.

Rotation speed	Encoder	Option
0.000 r/min	INC	Without key
2,000 r/min	ABS/INC	With key

Specifications			Model	
		ions	With incremental encoder	
			Straight shaft without key	
	Voltage	Rated output	Without oil seals	
		1 kW	R88M-K1K020H	
		1.5 kW	R88M-K1K520H	
	200 V	2 kW	R88M-K2K020H	
	200 V	3 kW	R88M-K3K020H	
		4 kW	R88M-K4K020H	
ake		5 kW	R88M-K5K020H	
Without brake		400 W	R88M-K40020F	
ηοι		600 W	R88M-K60020F	
Vitl		1 kW	R88M-K1K020F	
	400 V	1.5 kW	R88M-K1K520F	
		2 kW	R88M-K2K020F	
		3 kW	R88M-K3K020F	
		4 kW	R88M-K4K020F	
		5 kW	R88M-K5K020F	
	200 V	1 kW	R88M-K1K020H-B	
		1.5 kW	R88M-K1K520H-B	
		2 kW	R88M-K2K020H-B	
		3 kW	R88M-K3K020H-B	
		4 kW	R88M-K4K020H-B	
ê		5 kW	R88M-K5K020H-B	
With brake		400 W	R88M-K40020F-B	
ith		600 W	R88M-K60020F-B	
3		1 kW	R88M-K1K020F-B	
	400 V	1.5 kW	R88M-K1K520F-B	
	400 V	2 kW	R88M-K2K020F-B	
		3 kW	R88M-K3K020F-B	
		4 kW	R88M-K4K020F-B	
		5 kW	R88M-K5K020F-B	

AC Servomotor/Drive G5-series

Rotatio	on speed	Encod	er Option		
2,000 r/min		Without key			
2,000	J r/min	ABS/IN	IC With key		
				Model	
Specifications		ne	With absolute encoder		
		/15			
			Rated	Straight shaft with key and tap	
	Voltage output			Without oil seals	
			1 kW	R88M-K1K020T-S2	
		T	1.5 kW	R88M-K1K520T-S2	
		T	2 kW	R88M-K2K020T-S2	
		Γ	3 kW	R88M-K3K020T-S2	
	200	v	4 kW	R88M-K4K020T-S2	
			5 kW	R88M-K5K020T-S2	
		Γ	7.5 kW	R88M-K7K515T-S2 *	
		Γ	11 kW	R88M-K11K015T-S2 *	
Without brake			15 kW	R88M-K15K015T-S2 *	
It br			400 W	R88M-K40020C-S2	
hou			600 W	R88M-K60020C-S2	
Vit			1 kW	R88M-K1K020C-S2	
			1.5 kW	R88M-K1K520C-S2	
		7	2 kW	R88M-K2K020C-S2	
	400		3 kW	R88M-K3K020C-S2	
			4 kW	R88M-K4K020C-S2	
			5 kW	R88M-K5K020C-S2	
			7.5 kW	R88M-K7K515C -S2 *	
			11 kW	R88M-K11K015C-S2 *	
			15 kW	R88M-K15K015C-S2 *	
		Ļ	1 kW	R88M-K1K020T-BS2	
		+	1.5 kW	R88M-K1K520T-BS2	
			2 kW	R88M-K2K020T-BS2	
			3 kW	R88M-K3K020T-BS2	
	200	v	4 kW	R88M-K4K020T-BS2	
		+	5 kW	R88M-K5K020T-BS2	
		+	7.5 kW	R88M-K7K515T-BS2 *	
		+	11 kW	R88M-K11K015T-BS2 *	
brake			15 kW	R88M-K15K015T-BS2 *	
_		+	400 W	R88M-K40020C-BS2	
With		+	600 W	R88M-K60020C-BS2 R88M-K1K020C-BS2	
		+	1 kW 1.5 kW	R88M-K1K020C-BS2	
		+	1.5 KW 2 kW	R88M-K1K520C-BS2	
	400	v	2 KW 3 kW	R88M-K3K020C-BS2	
	400	• +	3 kW 4 kW	R88M-K4K020C-BS2	
		+	4 KW	R88M-K5K020C-BS2	
		+	5 kW 7.5 kW	R88M-K7K515C-BS2 *	
		+	11 kW	R88M-K11K015C-BS2 *	
		+	15 kW	R88M-K15K015C-BS2 *	
loto:	Model	s with		are also available.	

Rotation speed	Encoder	Option
2,000 r/min	INC	Without key
2,000 1/11111	ABS/INC	With key

			Model	
Specifications			With absolute encoder	
			Straight shaft without key	
	Voltage	Rated output	Without oil seals	
		1 kW	R88M-K1K020T	
		1.5 kW	R88M-K1K520T	
		2 kW	R88M-K2K020T	
		3 kW	R88M-K3K020T	
	200 V	4 kW	R88M-K4K020T	
		5 kW	R88M-K5K020T	
		7.5 kW	R88M-K7K515T *	
		11 kW	R88M-K11K015T *	
Without brake		15 kW	R88M-K15K015T *	
t br		400 W	R88M-K40020C	
ηοι		600 W	R88M-K60020C	
Vitl		1 kW	R88M-K1K020C	
-		1.5 kW	R88M-K1K520C	
		2 kW	R88M-K2K020C	
	400 V	3 kW	R88M-K3K020C	
		4 kW	R88M-K4K020C	
		5 kW	R88M-K5K020C	
		7.5 kW	R88M-K7K515C *	
		11 kW	R88M-K11K015C *	
		15 kW	R88M-K15K015C *	
		1 kW	R88M-K1K020T-B	
		1.5 kW	R88M-K1K520T-B	
		2 kW	R88M-K2K020T-B	
	200 V	3 kW	R88M-K3K020T-B	
		4 kW	R88M-K4K020T-B	
		5 kW	R88M-K5K020T-B	
		7.5 kW	R88M-K7K515T-B *	
		11 kW	R88M-K11K015T-B *	
é		15 kW	R88M-K15K015T-B *	
With brake		400 W	R88M-K40020C-B	
ith		600 W	R88M-K60020C-B	
3		1 kW	R88M-K1K020C-B	
		1.5 kW	R88M-K1K520C-B	
		2 kW	R88M-K2K020C-B	
	400 V	3 kW	R88M-K3K020C-B	
		4 kW	R88M-K4K020C-B	
		5 kW	R88M-K5K020C-B	
		7.5 kW	R88M-K7K515C-B *	
		11 kW	R88M-K11K015C-B *	
		15 kW	R88M-K15K015C-B *	

Note: Models with oil seals are also available. * The rated speed is 1,500 r/min.

Note: Models with oil seals are also available. ***** The rated speed is 1,500 r/min.

1,000-r/min servomotors

lotatio	n speed	Encode	r Option	
1,000 r/min		INC	Without key	
		ABS/INC	· · ·	
		AD5/INC	vviin key	
				Model
	Spec	ificatio	าร	With incremental encoder
				Straight shaft with key and tap
	Voltage Rated output			Without oil seals
	200		900 W	R88M-K90010H-S2
ake		v	2 kW	R88M-K2K010H-S2
Without brake			3 kW	R88M-K3K010H-S2
inot			900 W	R88M-K90010F-S2
Ň	400	v	2 kW	R88M-K2K010F-S2
-			3 kW	R88M-K3K010F-S2
			900 W	R88M-K90010H-BS2
With brake	200	v	/ 2 kW	R88M-K2K010H-BS2
			3 kW	R88M-K3K010H-BS2
ith			900 W	R88M-K90010F-BS2
3	400	v	2 kW	R88M-K2K010F-BS2
			3 kW	R88M-K3K010F-BS2

Note: Models with oil seals are also available.

Rotation speed	Encoder	Option
1 000 r/min	INC	Without key
1,000 r/min	ABS/INC	With key

		Model	
Specificat	ions	With incremental encoder	
		Straight shaft without key	
Voltage Rated output		Without oil seals	
	900 W	R88M-K90010H	
200 V	2 kW	R88M-K2K010H	
	3 kW	R88M-K3K010H	
400 V	900 W	R88M-K90010F	
	2 kW	R88M-K2K010F	
	3 kW	R88M-K3K010F	
	900 W	R88M-K90010H-B	
200 V	2 kW	R88M-K2K010H-B	
	3 kW	R88M-K3K010H-B	
	900 W	R88M-K90010F-B	
400 V	2 kW	R88M-K2K010F-B	
	3 kW	R88M-K3K010F-B	
	Voltage 200 V 400 V 200 V	Voltage output 900 W 900 W 200 V 2 kW 3 kW 900 W 400 V 2 kW 3 kW 900 W 200 V 2 kW 3 kW 900 W 200 V 2 kW 3 kW 900 W 200 V 2 kW 3 kW 900 W 400 V 2 kW	

Note: Models with oil seals are also available.

Rotation speed	Encoder	Option
1,000 r/min	INC	Without key
1,000 r/min	ABS/INC	With key

			Model	
	Specificat	ions	With absolute encoder	
			Straight shaft without key	
	Voltage	Rated output	Without oil seals	
		900 W	R88M-K90010T	
		2 kW	R88M-K2K010T	
	200 V	3 kW	R88M-K3K010T	
ake		4.5 kW	R88M-K4K510T	
tbr		6 kW	R88M-K6K010T	
nou		900 W	R88M-K90010C	
Without brake	400 V	2 kW	R88M-K2K010C	
-		3 kW	R88M-K3K010C	
		4.5 kW	R88M-K4K510C	
		6 kW	R88M-K6K010C	
		900 W	R88M-K90010T-B	
	200 V	2 kW	R88M-K2K010T-B	
		3 kW	R88M-K3K010T-B	
ê		4.5 kW	R88M-K4K510T-B	
bral		6 kW	R88M-K6K010T-B	
With brake	400 V	900 W	R88M-K90010C-B	
		2 kW	R88M-K2K010C-B	
		3 kW	R88M-K3K010C-B	
		4.5 kW	R88M-K4K510C-B	
		6 kW	R88M-K6K010C-B	
Note:	Models with oil seals are also available.			

Note: Models with oil seals are also available.

 Rotation speed
 Encoder
 Option

 1,000 r/min
 INC
 Without key

 ABS/INC
 With key

			Model	
	Specificat	ions	With absolute encoder	
			Straight shaft with key and tap	
	Voltage	Rated output	Without oil seals	
		900 W	R88M-K90010T-S2	
		2 kW	R88M-K2K010T-S2	
	200 V	3 kW	R88M-K3K010T-S2	
ake		4.5 kW	R88M-K4K510T-S2	
Without brake		6 kW	R88M-K6K010T-S2	
nou		900 W	R88M-K90010C-S2	
Vit	400 V	2 kW	R88M-K2K010C-S2	
-		3 kW	R88M-K3K010C-S2	
		4.5 kW	R88M-K4K510C-S2	
		6 kW	R88M-K6K010C-S2	
		900 W	R88M-K90010T-BS2	
	200 V	2 kW	R88M-K2K010T-BS2	
		3 kW	R88M-K3K010T-BS2	
e		4.5 kW	R88M-K4K510T-BS2	
With brake		6 kW	R88M-K6K010T-BS2	
ith		900 W	R88M-K90010C-BS2	
3	400 V	2 kW	R88M-K2K010C-BS2	
		3 kW	R88M-K3K010C-BS2	
		4.5 kW	R88M-K4K510C-BS2	
		6 kW	R88M-K6K010C-BS2	
Noto	• Models with oil seals are also available			

Linear Motors <Iron-core motor type> Motor Coil Unit

Motor Coil Unit model	Continuous force [N]	Momentary maximum force [N]
R88L-EC-FW-0303-ANPC	48	105
R88L-EC-FW-0306-ANPC	96	210
R88L-EC-FW-0606-ANPC	160	400
R88L-EC-FW-0609-ANPC	240	600
R88L-EC-FW-0612-ANPC	320	800
R88L-EC-FW-1112-ANPC	608	1600
R88L-EC-FW-1115-ANPC	760	2000

Magnet Trac

Magnet Trac model	Magnet Trac Unit Length (mm)
R88L-EC-FM-03096-A	96
R88L-EC-FM-03144-A	144
R88L-EC-FM-03384-A	384
R88L-EC-FM-06192-A	192
R88L-EC-FM-06288-A	288
R88L-EC-FM-11192-A	192
R88L-EC-FM-11288-A	288

<Ironless motor type> Motor Coil Unit

Motor Coil Unit model	Continuous force [N]	Momentary maximum force [N]
R88L-EC-GW-0303-ANPS	26.5	96
R88L-EC-GW-0306-ANPS	53	200
R88L-EC-GW-0309-ANPS	80	300
R88L-EC-GW-0503-ANPS	58	240
R88L-EC-GW-0506-ANPS	117	480
R88L-EC-GW-0509-ANPS	175	720
R88L-EC-GW-0703-ANPS	117	552
R88L-EC-GW-0706-ANPS	232	1110
R88L-EC-GW-0709-ANPS	348	1730

Magnet Trac

Magnet Trac model	Magnet Trac Unit Length (mm)
R88L-EC-GM-03090-A	90
R88L-EC-GM-03120-A	120
R88L-EC-GM-03390-A	390
R88L-EC-GM-05126-A	126
R88L-EC-GM-05168-A	168
R88L-EC-GM-05210-A	210
R88L-EC-GM-05546-A	546
R88L-EC-GM-07114-A	114
R88L-EC-GM-07171-A	171
R88L-EC-GM-07456-A	456

Combination table

Motor Coil Unit and Magnet Trac Combinations

Iron-core motor type

Motor Coil Unit model	Magnet Trac model
R88L-EC-FW-0303-ANPC R88L-EC-FW-0306-ANPC	R88L-EC-FM-03096-A R88L-EC-FM-03144-A R88L-EC-FM-03384-A
R88L-EC-FW-0606-ANPC R88L-EC-FW-0609-ANPC R88L-EC-FW-0612-ANPC	R88L-EC-FM-06192-A R88L-EC-FM-06288-A
R88L-EC-FW-1112-ANPC R88L-EC-FW-1115-ANPC	R88L-EC-FM-11192-A R88L-EC-FM-11288-A

Ironless motor type

Motor Coil Unit model	Magnet Trac model
R88L-EC-GW-0303-ANPS R88L-EC-GW-0306-ANPS R88L-EC-GW-0309-ANPS	R88L-EC-GM-03090-A R88L-EC-GM-03120-A R88L-EC-GM-03390-A
R88L-EC-GW-0503-ANPS R88L-EC-GW-0506-ANPS R88L-EC-GW-0509-ANPS	R88L-EC-GM-05126-A R88L-EC-GM-05168-A R88L-EC-GM-05210-A R88L-EC-GM-05546-A
R88L-EC-GW-0703-ANPS R88L-EC-GW-0706-ANPS R88L-EC-GW-0709-ANPS	R88L-EC-GM-07114-A R88L-EC-GM-07171-A R88L-EC-GM-07456-A

Decelerators (Backlash = 3' Max./Backlash = 15' Max.)

Backlash = 3' Max <Cylinder Type> ●3,000-r/min servomotors Straight shaft without key

Motor capacity	Gear Ratio	Model (Straight shaft)
	1/5	R88G-HPG11B05100B
50 W	1/9	R88G-HPG11B09050B
	1/21	R88G-HPG14A21100B
	1/33	R88G-HPG14A33050B
	1/45	R88G-HPG14A45050B
	1/5	R88G-HPG11B05100B
	1/11	R88G-HPG14A11100B
100 W	1/21	R88G-HPG14A21100B
	1/33	R88G-HPG20A33100B
	1/45	R88G-HPG20A45100B
	1/5	R88G-HPG14A05200B
	1/11	R88G-HPG14A11200B
200 W	1/21	R88G-HPG20A21200B
	1/33	R88G-HPG20A33200B
	1/45	R88G-HPG20A45200B
	1/5	R88G-HPG14A05400B
	1/11	R88G-HPG20A11400B
400 W	1/21	R88G-HPG20A21400B
	1/33	R88G-HPG32A33400B
	1/45	R88G-HPG32A45400B
	1/5	R88G-HPG20A05750B
	1/11	R88G-HPG20A11750B
750 W	1/21	R88G-HPG32A21750B
(200 V)	1/33	R88G-HPG32A33750B
	1/45	R88G-HPG32A45750B
	1/5	R88G-HPG32A052K0B
	1/11	R88G-HPG32A112K0B
750W	1/21	R88G-HPG32A211K5B
(400 V)	1/33	R88G-HPG32A33600SB
	1/45	R88G-HPG50A451K5B
	1/5	R88G-HPG32A052K0B
	1/11	R88G-HPG32A112K0B
1kW	1/21	R88G-HPG32A211K5B
IKVV	1/33	R88G-HPG50A332K0B
	1/45	R88G-HPG50A451K5B
	1/45	R88G-HPG32A052K0B
	1/11	R88G-HPG32A112K0B
1.5kW	1/21	R88G-HPG32A211K5B
1.3KVV		R88G-HPG50A332K0B
	1/33 1/45	R88G-HPG50A451K5B
2kW	1/5	R88G-HPG32A052K0B
	1/11	R88G-HPG32A112K0B
	1/21	R88G-HPG50A212K0B
	1/33	R88G-HPG50A332K0B
01111	1/5	R88G-HPG32A053K0B
3kW	1/11	R88G-HPG50A113K0B
	1/21	R88G-HPG50A213K0B
4kW	1/5	R88G-HPG32A054K0B
	1/11	R88G-HPG50A115K0B
5kW	1/5	R88G-HPG50A055K0B
	1/11	R88G-HPG50A115K0B

Note: 1. The standard models have a straight shaft.

To order a Servomotor with a straight shaft with key, add "J" to the end of the model number, in the place indicated by the box.

●2,000-r/min servomotors

Straight	shaft wi	thout key
Motor capacity	Gear Ratio	Model (Straight shaft)
	1/5	R88G-HPG32A052K0B
	1/11	R88G-HPG32A112K0B
400 W	1/21	R88G-HPG32A211K5B
	1/33	R88G-HPG32A33600SB
	1/45	R88G-HPG32A45400SB
	1/5	R88G-HPG32A052K0B
	1/11	R88G-HPG32A112K0B
600 W	1/21	R88G-HPG32A211K5B
	1/33	R88G-HPG32A33600SB
	1/45	R88G-HPG50A451K5B
	1/5	R88G-HPG32A053K0B
	1/11	R88G-HPG32A112K0SB
1 kW	1/21	R88G-HPG32A211K0SB
	1/33	R88G-HPG50A332K0SB
	1/45	R88G-HPG50A451K0SB
	1/5	R88G-HPG32A053K0B
1.5 kW	1/11	R88G-HPG32A112K0SB
1.5 KVV	1/21	R88G-HPG50A213K0B
	1/33	R88G-HPG50A332K0SB
	1/5	R88G-HPG32A053K0B
2 kW	1/11	R88G-HPG32A112K0SB
2 KVV	1/21	R88G-HPG50A213K0B
	1/33	R88G-HPG50A332K0SB
	1/5	R88G-HPG32A054K0B
3 kW	1/11	R88G-HPG50A115K0B
3 KVV	1/21	R88G-HPG50A213K0SB
	1/25	R88G-HPG65A253K0SB
	1/5	R88G-HPG50A055K0SB
4 kW	1/11	R88G-HPG50A115K0SB
	1/20	R88G-HPG65A205K0SB
	1/25	R88G-HPG65A255K0SB
	1/5	R88G-HPG50A055K0SB
5 kW	1/11	R88G-HPG50A115K0SB
	1/20	R88G-HPG65A205K0SB
	1/25	R88G-HPG65A255K0SB

Note: 1. The standard models have a straight shaft.

 To order a Servomotor with a straight shaft with key, add "J" to the end of the model number, in the place indicated by the box.

●1,000-r/min servomotors

Straight shaft without key

Motor capacity	Gear Ratio	Model (Straight shaft)
	1/5	R88G-HPG32A05900TB
900 W	1/11	R88G-HPG32A11900TB
900 W	1/21	R88G-HPG50A21900TB
	1/33	R88G-HPG50A33900TB
	1/5	R88G-HPG32A052K0TB
0.1347	1/11	R88G-HPG50A112K0TB
2 kW	1/21	R88G-HPG50A212K0TB
	1/25	R88G-HPG65A255K0SB
3 kW	1/5	R88G-HPG50A055K0SB
	1/11	R88G-HPG50A115K0SB
	1/20	R88G-HPG65A205K0SB
	1/25	R88G-HPG65A255K0SB

Note: 1. The standard models have a straight shaft.

 To order a Servomotor with a straight shaft with key, add "J" to the end of the model number, in the place indicated by the box.

Backlash = 15' Max <Cylinder Type> ●3,000-r/min servomotors

Straight shaft with key

1

I

t

I

Straight Shalt with Key		
Motor capacity	Gear Ratio	Model (Straight shaft)
	1/5	R88G-VRXF05B100CJ
50 W	1/9	R88G-VRXF09B100CJ
50 W	1/15	R88G-VRXF15B100CJ
	1/25	R88G-VRXF25B100CJ
	1/5	R88G-VRXF05B100CJ
100 W	1/9	R88G-VRXF09B100CJ
100 VV	1/15	R88G-VRXF15B100CJ
	1/25	R88G-VRXF25B100CJ
	1/5	R88G-VRXF05B200CJ
200 W	1/9	R88G-VRXF09C200CJ
200 W	1/15	R88G-VRXF15C200CJ
	1/25	R88G-VRXF25C200CJ
	1/5	R88G-VRXF05C400CJ
400 W	1/9	R88G-VRXF09C400CJ
400 W	1/15	R88G-VRXF15C400CJ
	1/25	R88G-VRXF25C400CJ
	1/5	R88G-VRXF05C750CJ
750 W	1/9	R88G-VRXF09D750CJ
(200 V)	1/15	R88G-VRXF15D750CJ
	1/25	R88G-VRXF25D750CJ

Note: Decelerators (Backlash = 15' Max.) The new R88G-VRXF Series of the Decelerators (Backlash = 15' Max.) was released in October 2017. The old R88G-VRSF Series will be discontinued at the end of March 2019.

Accessories and Cables

■Connection Cables (Power Cables, Brake Cables, Encoder Cables) <Non-flexible Cables>

Power cable

Specifications		Without brake	With brake
		Model	Model
		R88A-CAKA003S	
[100 V/200 V] 3,000-r/min Servomotors of 50 to 750 W	5 m	R88A-CAKA005S	
	10 m	R88A-CAKA010S	
	15m	R88A-CAKA015S	
	20 m	R88A-CAKA020S	
	30 m	R88A-CAKA030S	
	40 m	R88A-CAKA040S	
	50 m	R88A-CAKA050S	
[200 V] 3,000-r/min Servomotors of 1 to 2 kW 2,000-r/min Servomotors of 1 to 2 kW 1,000-r/min Servomotors of 900 W	3 m	R88A-CAGB003S	R88A-CAGB003B
	5 m	R88A-CAGB005S	R88A-CAGB005B
	10 m	R88A-CAGB010S	R88A-CAGB010B
	15 m	R88A-CAGB015S	R88A-CAGB015B
	20 m	R88A-CAGB020S	R88A-CAGB020B
	30 m	R88A-CAGB030S	R88A-CAGB030B
	40 m	R88A-CAGB040S	R88A-CAGB040B
	50 m	R88A-CAGB050S	R88A-CAGB050B
[400 V] 3,000-r/min Servomotors of 750 W to 2 kW 2,000-r/min Servomotors of 400 W to 2 kW 1,000-r/min Servomotors of 900 W	3 m	R88A-CAGB003S	R88A-CAKF003B
	5 m	R88A-CAGB005S	R88A-CAKF005B
	10 m	R88A-CAGB010S	R88A-CAKF010B
	15 m	R88A-CAGB015S	R88A-CAKF015B
	20 m	R88A-CAGB020S	R88A-CAKF020B
	30 m	R88A-CAGB030S	R88A-CAKF030B
	40 m	R88A-CAGB040S	R88A-CAKF040B
	50 m	R88A-CAGB050S	R88A-CAKF050B
[200 V] [400 V] 3,000-r/min Servomotors of 3 to 5 kW 2,000-r/min Servomotors of 3 to 5 kW 1,000-r/min Servomotors of 2 to 4.5 kW	3 m	R88A-CAGD003S	R88A-CAGD003B
	5 m	R88A-CAGD005S	R88A-CAGD005B
	10 m	R88A-CAGD010S	R88A-CAGD010B
	15 m	R88A-CAGD015S	R88A-CAGD015B
	20 m	R88A-CAGD020S	R88A-CAGD020B
	30 m	R88A-CAGD030S	R88A-CAGD030B
	40 m	R88A-CAGD040S	R88A-CAGD040B
	50 m	R88A-CAGD050S	R88A-CAGD050B
[200 V] [400 V] 1,500-r/min Servomotors of 7.5 kW 1,000-r/min Servomotors of 6 kW	3 m	R88A-CAGE003S	
	5 m	R88A-CAGE005S	
	10 m	R88A-CAGE010S	
	15 m	R88A-CAGE015S	
	20 m	R88A-CAGE020S	
	30 m	R88A-CAGE030S	
	40 m	R88A-CAGE040S	
	50 m	R88A-CAGE050S	

Note: 1. Different connectors are used for the motor power and the brake on 100-V and 200-V, 3,000-r/min Servomotors of 50 to 750 W and Servomotors of 6 to 15 kW. When using a Servomotor with a brake, two cables are required: a Power Cable without Brake and a Brake Cable.

2. For non-flexible power cables for Servomotors of 11 or 15 kW, refer to the G5 series USER'S MANUAL and make your own cable. Confirm the Manual No. that is listed in Related Manuals.

Brake Cable

Specifications		Non-flexible Cables	
		Model	
	3 m	R88A-CAKA003B	
	5 m	R88A-CAKA005B	
[100 V][200 V]	10 m	R88A-CAKA010B	
3,000-r/min	15 m	R88A-CAKA015B	
Servomotors of	20 m	R88A-CAKA020B	
50 to 750 W	30 m	R88A-CAKA030B	
	40 m	R88A-CAKA040B	
	50 m	R88A-CAKA050B	
	3 m	R88A-CAGE003B	
[200 V][400 V]	5 m	R88A-CAGE005B	
1,500-r/min	10 m	R88A-CAGE010B	
Servomotors of 7.5 to 15 kW	15 m	R88A-CAGE015B	
1,000-r/min	20 m	R88A-CAGE020B	
Servomotors of	30 m	R88A-CAGE030B	
6 kW	40 m	R88A-CAGE040B	
	50 m	R88A-CAGE050B	

Encoder Cable				
0		Non-flexible Cables		
Specificatior	15	Model		
	3 m	R88A-CRKA003C		
	5 m	R88A-CRKA005C		
[100 V/200 V]	10 m	R88A-CRKA010C		
3,000-r/min	15 m	R88A-CRKA015C		
Servomotors of	20 m	R88A-CRKA020C		
50 to 750 W	30 m	R88A-CRKA030C		
	40 m	R88A-CRKA040C		
	50 m	R88A-CRKA050C		
[100 V and 200 V] 3,000-r/min Servomotors	3 m	R88A-CRKC003N		
	5 m	R88A-CRKC005N		
of 1.0 kW or more 2,000-r/min Servomotors	10 m	R88A-CRKC010N		
1,500-r/min Servomotors 1,000-r/min Servomotors	15 m	R88A-CRKC015N		
[400 V]	20 m	R88A-CRKC020N		
3,000-r/min Servomotors 2,000-r/min Servomotors 1,500-r/min Servomotors 1,000-r/min Servomotors	30 m	R88A-CRKC030N		
	40 m	R88A-CRKC040N		
	50 m	R88A-CRKC050N		

<Flexible Cables>

Power cable

Specifications		Without brake	With brake
opecifications		Model	Model
	3 m	R88A-CAKA003SR	
	5 m	R88A-CAKA005SR	Note: There are separate connectors for
	10 m	R88A-CAKA010SR	power and brakes for 3,000-r/min
[100 V/200 V]	15 m	R88A-CAKA015SR	Servomotors of 50 to 750W. When a Servomotor with a brake is used, it is
3,000-r/min Servomotors of 50 to 750 W	20 m	R88A-CAKA020SR	necessary to use both a PowerCable
	30 m	R88A-CAKA030SR	for Servomotors without brakes and
	40 m	R88A-CAKA040SR	Power cable.
	50 m	R88A-CAKA050SR	
	3 m	R88A-CAGB003SR	R88A-CAGB003BR
	5 m	R88A-CAGB005SR	R88A-CAGB005BR
1200 V/I	10 m	R88A-CAGB010SR	R88A-CAGB010BR
[200 V] 3,000-r/min Servomotors of 1 to 2 kW	15 m	R88A-CAGB015SR	R88A-CAGB015BR
2,000-r/min Servomotors of 1 to 2 kW	20 m	R88A-CAGB020SR	R88A-CAGB020BR
1,000-r/min Servomotors of 900 W	30 m	R88A-CAGB030SR	R88A-CAGB030BR
	40 m	R88A-CAGB040SR	R88A-CAGB040BR
	50 m	R88A-CAGB050SR	R88A-CAGB050BR
	3 m	R88A-CAGB003SR	R88A-CAKF003BR
	5 m	R88A-CAGB005SR	R88A-CAKF005BR
[400 \/]	10 m	R88A-CAGB010SR	R88A-CAKF010BR
[400 V] 3.000-r/min Servomotors of 750 W to 2 kW	15 m	R88A-CAGB015SR	R88A-CAKF015BR
2,000-r/min Servomotors of 400 W to 2 kW	20 m	R88A-CAGB020SR	R88A-CAKF020BR
1,000-r/min Servomotors of 900 W	30 m	R88A-CAGB030SR	R88A-CAKF030BR
	40 m	R88A-CAGB040SR	R88A-CAKF040BR
	50 m	R88A-CAGB050SR	R88A-CAKF050BR
	3 m	R88A-CAGD003SR	R88A-CAGD003BR
[200 V] [400 V] 3.000-r/min Servomotors of 3 to 5 kW	5 m	R88A-CAGD005SR	R88A-CAGD005BR
	10 m	R88A-CAGD010SR	R88A-CAGD010BR
	15 m	R88A-CAGD015SR	R88A-CAGD015BR
2,000-r/min Servomotors of 3 to 5 kW	20 m	R88A-CAGD020SR	R88A-CAGD020BR
1,000-r/min Servomotors of 4.5 kW	30 m	R88A-CAGD030SR	R88A-CAGD030BR
	40 m	R88A-CAGD040SR	R88A-CAGD040BR
	50 m	R88A-CAGD050SR	R88A-CAGD050BR

Note: 1. Different connectors are used for the motor power and the brake on 100-V and 200-V, 3,000-r/min Servomotors of 50 to 750 W and Servomotors of 6 to 15 kW. When using a Servomotor with a brake, two cables are required: a Power Cable without Brake and a Brake Cable.
 Note: 2. For flexible power cables for Servomotors of 11 to 15 kW, refer to the G5 series USER'S MANUAL and make your own cable. For flexible power cables for Servomotors of 6 to 7.5 kW, refer to the G5 series USER'S MANUAL and make your own power cable.

Brake Cable

Specifications		Flexible Cables	
		Model	
	3 m	R88A-CAKA003BR	
[100 V] [200 V] 3,000-r/min Servomotors of 50 to 750 W	5 m	R88A-CAKA005BR	
	10 m	R88A-CAKA010BR	
	15 m	R88A-CAKA015BR	
	20 m	R88A-CAKA020BR	
	30 m	R88A-CAKA030BR	
	40 m	R88A-CAKA040BR	
	50 m	R88A-CAKA050BR	

Note: For flexible brake cables for Servomotors of 6 to 15 kW, refer to the G5 series USER'S MANUAL and make your own brake cable. Confirm the Manual No. that is listed in Related Manuals.

Encoder Cable

Specifications		Flexible Cables		
		Model		
	3 m	R88A-CRKA003CR		
[100 V/200 V]	5 m	R88A-CRKA005CR		
3,000-r/min Servomotors of	10 m	R88A-CRKA010CR		
50 to 750 W	15 m	R88A-CRKA015CR		
(for both absolute	20 m	R88A-CRKA020CR		
encoders and incremental encoders)	30 m	R88A-CRKA030CR		
	40 m	R88A-CRKA040CR		
	50 m	R88A-CRKA050CR		
[100 V and 200 V] 3.000-r/min Servomotors	3 m	R88A-CRKC003NR		
	5 m	R88A-CRKC005NR		
of 1.0 kW or more 2,000-r/min Servomotors	10 m	R88A-CRKC010NR		
1,500-r/min Servomotors 1,000-r/min Servomotors	15 m	R88A-CRKC015NR		
1,000-//min Servomotors 2,000-//min Servomotors 2,000-//min Servomotors 1,500-r/min Servomotors 1,000-r/min Servomotors	20 m	R88A-CRKC020NR		
	30 m	R88A-CRKC030NR		
	40 m	R88A-CRKC040NR		
	50 m	R88A-CRKC050NR		

Cable/Connector Absolute Encoder Battery Cable

Name	Length	model
Absolute Encoder Battery Cable (Battery not included)	0.3 m	R88A-CRGD0R3C
Absolute Encoder Battery Cable (One R88A-BAT01G Battery included)	0.3 m	R88A-CRGD0R3C-BS

Absolute Encoder Backup Battery

Specifications	Model	
2,000 mA • h 3.6 V	R88A-BAT01G	

Analog Monitor Cable

Name	Length	Model
Analog Monitor Cable	1 m	R88A-CMK001S

Servo Drive Connectors (common)

Name	Connects to	Model
Encoder Connector	CN2	R88A-CNW01R
External Scale Connector	CN4	R88A-CNK41L
safety bypass connector	CN8	R88A-CNK81S

Servo Drive Connectors

Name	Connects to	Drive type	Model
		General-purpose Input	R88A-CNU11C
Control I/O Connector	CN1	MECHATROLINK-II Communications EtherCAT Communications EtherCAT Communications Linear motor	R88A-CNW01C

Servomotor Connector

Name		Model	
Name	Applicable Servomotor Capacity	Model	
	[100 V/200 V] 3,000 r/min (50 to 750 W)	R88A-CNK02R	
Servomotor Connector for Encoder Cable	[100 V/200 V] 3,000 r/min (1 to 5 kW) 2,000r/min,1,000r/min [400 V] 3,000 r/min, 2,000 r/min, 1,000 r/min	R88A-CNK04R	
Power Cable Connector	(750 W max.)	R88A-CNK11A	
Brake Cable Connector	(750 W max.)	R88A-CNK11B	

External Encoder Cable

Name	Lengths	Model
Serial Communications Cable	10 m	R88A-CRKE010SR

Control Cables Control Cables (for Connector Terminal Block/CN1)

Name			Model	
Ramo	Spe		mouor	
	General-purpose Input	Length 1.0 m	XW2Z-100J-B24	
Connector Terminal Block Cables	General-purpose input	Length 2.0 m	XW2Z-200J-B24	
Connector Terminal Block Cables	MECHATROLINK-II Communio	Length 1.0 m	XW2Z-100J-B34	
	EtherCAT Communications	Length 2.0 m	XW2Z-200J-B34	
Connector Terminal Block Conversion Unit	General-purpose Input	Conversion Unit for General-purpose Controllers (M3 screws)	Slim type	XW2D-50G6
	MECHATROLINK-II Communications EtherCAT Communications	Conversion Unit for General-purpose Controllers (M3 screws)	Slim type	XW2D-20G6

• General-purpose Inputs (Analog input/Pulse train input type)

Connection Cables (for CN1)

Specifications		The number	Length	Model
Name	Unit	of axes	Lengui	Woder
			1 m	XW2Z-100J-G9
		for 1 axis	5 m	XW2Z-500J-G9
Position Control Unit (High-speed type)	CJ1W-NC234/434		10 m	XW2Z-10MJ-G9
for Line-driver output	CJ 1W-NCZ 34/434		1 m	XW2Z-100J-G1
		for 2 axis	5 m	XW2Z-500J-G1
			10 m	XW2Z-10MJ-G1
		for 1 axis	1 m	XW2Z-100J-G13
Position Control Unit (High-speed type)	CJ1W-NC214/NC414		3 m	XW2Z-300J-G13
for Open collector output		for 2 axis	1 m	XW2Z-100J-G5
		101 2 2015	3 m	XW2Z-300J-G5
			1 m	R88A-CPG001M1
		for 1 axis	2 m	R88A-CPG002M1
	CS1W-MC221 (-V1)		3 m	R88A-CPG003M1
Control Cables			5 m	R88A-CPG005M1
for Motion Control Unit	CS1W-MC421 (-V1)		1 m	R88A-CPG001M2
		for 2 axis	2 m	R88A-CPG002M2
		101 2 2215	3 m	R88A-CPG003M2
			5 m	R88A-CPG005M2
General-purpose Control Cables with	Cables for General-purpose Controllers		1 m	R88A-CPG001S
Connector on One End	Cables for General-purpose Controllers	_	2 m	R88A-CPG002S

Device for External Signal Connection / Connecting Cables (for CJ1W-NC□□4)

N	ame	Specifications		Model
Connection		Length 0.5 m	XW2Z-C50X	
	_	Length 1.0 m	XW2Z-100X	
		Length 2.0 m	XW2Z-200X	
Connector		Normal wiring	Length 3.0 m	XW2Z-300X
Terminal Block Cables			Length 5.0 m	XW2Z-500X
Cables		Length 10.0 m	XW2Z-010X	
	Connector Terminal Block Conversion Unit	20 pin M3 screw Terminal Block type	Slim type	XW2D-20G6

Servo Relay Units (for CN1)

Specifications	The number of axes	Model
Position Control Unit: For CJ1W-NC113/NC133 For CS1W-NC113/NC133 For C200HW-NC113 *	for 1 axis	XW2B-20J6-1B
Position Control Unit: For CJ1W-NC213/NC233/NC413/NC433 For CS1W-NC213/NC233/NC413/NC433 For C200HW-NC213/NC413 *	for 2 axis	XW2B-40J6-2B
For CJ2M-CPU31/CPU32/CPU33/CPU34/CPU35	for 1 axis	XW2B-20J6-8A
For CJ2M-CPU11/CPU12/CPU13/CPU14/CPU15	for 2 axis	XW2B-40J6-9A
For FQM1-MMA22 (Analog output) For FQM1-MMP22 (Pulse train output)	for 2 axis	XW2B-80J7-12A

* C200HW-NC was discontinued.

Servo Relay Unit cable (for Servo Drive/CN1)

Specifications	Length	Model
Position Control Unit: For CJ1W-NC□3□	1 m	XW2Z-100J-B25
For CS1W/C200HW-NC = * (XW2B-20J6-1B, XW2B-40J6-2B)	2 m	XW2Z-200J-B25
For CJ2M-CPU31/CPU32/CPU33/CPU34/CPU35	1 m	XW2Z-100J-B31
For CJ2M-CPU11/CPU12/CPU13/CPU14/CPU15 (XW2B-20J6-8A, XW2B-40J6-9A)	2 m	XW2Z-200J-B31
For FQM1-MMA22 (Analog output)	1 m	XW2Z-100J-B27
(XW2B-80J7-12A)	2 m	XW2Z-200J-B27
For FQM1-MMP22 (Pulse train output)	1 m	XW2Z-100J-B26
(XW2B-80J7-12A)	2 m	XW2Z-200J-B26

*C200HW-NC was discontinued.

Note: You cannot use a Servo Relay Unit Cable for line-receiver inputs (+CWLD: CN1 pin 44, -CWLD: CN1 pin 45, +CCWLD: CN1 pin 46, -CCWLD: CN1 pin 47).

Use a General-purpose Control Cable and wire the connector to match the controller.

Servo Relay Unit cable (Position Control Unit)

Specifications		The number of axes	Length	Model
CJ1W line-driver output type		for 1 axis	0.5 m	XW2Z-050J-A18
For CJ1W-NC133 (XW2B-20J6-1B)			1 m	XW2Z-100J-A18
CJ1W line-driver output type		for 2 axis	0.5 m	XW2Z-050J-A19
For CJ1W-NC233/NC433 (XW2B-40J6-	-2B)	IUI Z AXIS	1 m	XW2Z-100J-A19
CS1W line-driver output type		for 1 axis	0.5 m	XW2Z-050J-A10
For CS1W-NC133 (XW2B-20J6-1B)			1 m	XW2Z-100J-A10
CS1W line-driver output type		for 2 axis	0.5 m	XW2Z-050J-A11
or CS1W-NC233/NC433 (XW2B-40J6	-2B)	101 2 2115	1 m	XW2Z-100J-A11
CJ1W open collector output type		for 1 axis	0.5 m	XW2Z-050J-A14
For CJ1W-NC113 (XW2B-20J6-1B)			1 m	XW2Z-100J-A14
CJ1W open collector output type		for 2 axis	0.5 m	XW2Z-050J-A15
For CJ1W-NC213/NC413 (XW2B-40J6-	·2B)	ισι ζ άλισ	1 m	XW2Z-100J-A15
CS1W/C200HW open collector output ty For CS1W-NC113	ype	for 1 axis	0.5 m	XW2Z-050J-A6
For C200HW-NC113 * (XW2B-20J6-1E	3)		1 m	XW2Z-100J-A6
CS1W/C200HW open collector output type For CS1W-NC213/NC413		for 2 axis	0.5 m	XW2Z-050J-A7
For C200HW-NC213/NC413 * (XW2B-	40J6-2B)		1 m	XW2Z-100J-A7
CJ1M open collector output type			0.5 m	XW2Z-050J-A33
For CJ2M-CPU31/CPU32/CPU33/CPU For CJ2M-CPU11/CPU12/CPU13/CPU XW2B-20J6-8A, XW2B-40J6-9A)		for 1 axis	1 m	XW2Z-100J-A33
	General-		0.5 m	XW2Z-050J-A28
	purpose I/O	for 2 axis	1 m	XW2Z-100J-A28
or FQM1-MMA22 (Analog output)	(26 pin)		2 m	XW2Z-200J-A28
XW2B-80J7-12A)	Special I/O		0.5 m	XW2Z-050J-A31
	Special I/O (40 pin)	for 2 axis	1 m	XW2Z-100J-A31
	(40 pin)		2 m	XW2Z-200J-A31
	General-		0.5 m	XW2Z-050J-A28
	purpose I/O	for 2 axis	1 m	XW2Z-100J-A28
or FQM1-MMP22 (Pulse train output)	(26 pin)		2 m XW2Z-200J-A2	XW2Z-200J-A28
XW2B-80J7-12A)	0		0.5 m	XW2Z-050J-A30
	Special I/O (40 pin)	for 2 axis	1 m	XW2Z-100J-A30
	(40 pin)		2 m	XW2Z-200J-A30

*C200HW-NC was discontinued.

Communication Cables • MECHATROLINK-II Communications MECHATROLINK-related Devices and Cables (Manufactured by Yaskawa Corporation)

Name			Model	Yaskawa model number	
Name		Length	(OMRON model number)	raskawa mouer number	
		0.5 m	FNY-W6002-A5	JEPMC-W6002-A5-E	
MECHATROLINK-II Cables	oth anda)	1.0 m	FNY-W6002-01	JEPMC-W6002-01-E	
(without ring core and USB connector on b * Can be connected to R88D-GN and R88		3.0 m	FNY-W6002-03	JEPMC-W6002-03-E	
		5.0 m	FNY-W6002-05	JEPMC-W6002-05-E	
		0.5 m	FNY-W6003-A5	JEPMC-W6003-A5	
	-	1.0 m	FNY-W6003-01	JEPMC-W6003-01	
	-	3.0 m	FNY-W6003-03	JEPMC-W6003-03	
MECHATROLINK-II Cables (with ring core and USB connector on both	ends)	5.0 m	FNY-W6003-05	JEPMC-W6003-05	
	chu3)	10.0 m	FNY-W6003-10	JEPMC-W6003-10	
		20.0 m	FNY-W6003-20	JEPMC-W6003-20	
		30.0 m	FNY-W6003-30	JEPMC-W6003-30	
MECHATROLINK-II Terminating Resistor	Terminating re	esistance	FNY-W6022	JEPMC-W6022	
MECHATROLINK II Popostor	Communicatio	ne Popostor			

 MECHATROLINK-II Repeater
 Communications Repeater
 –
 JEPMC-REP2000-E

 • MECHATROLINK-related Devices and Cables are manufactured by Yaskawa Corporation, but they can be ordered directly from OMRON using the OMRON model numbers. (Yaskawa-brand products will be delivered even when they are ordered from OMRON.)

Recommended EtherCAT Communications Cables

Use Straight STP (shielded twisted-pair) cable of category 5 or higher with double shielding (braiding and aluminum foil tape) for EtherCAT.

Cabel with Connectors

Item	Appearance	Recommended manufacturer	Cable length(m)	Model
			0.3	XS6W-6LSZH8SS30CM-Y
Cable with Connectors on Both Ends (RJ45/RJ45) Standard RJ45 plugs type *1 Wire Gauge and Number of Pairs: AWG26, 4-pair cable Cable Sheath material: LSZH *2 Cable color: Yellow *3			0.5	XS6W-6LSZH8SS50CM-Y
		OMRON	1	XS6W-6LSZH8SS100CM-Y
		OWINCON	2	XS6W-6LSZH8SS200CM-Y
	<i>P</i>		3	XS6W-6LSZH8SS300CM-Y
			5	XS6W-6LSZH8SS500CM-Y

***1.** Standard type cables length 0.2, 0.3, 0.5, 1, 1.5, 2, 3, 5, 7.5, 10, 15 and 20 m are available. Rugged type cables length 0.3, 0.5, 1, 2, 3, 5, 10 and 15 m are available.

For details, refer to Cat.No.G019.

***2.** The lineup features Low Smoke Zero Halogen cables for in-cabinet use and PUR cables for out-of-cabinet use. Although the LSZH cable is single shielded, its communications and noise characteristics meet the standards.

***3.** Cables colors are available in blue, yellow, or Green.

Cables / Connectors Wire Gauge and Number of Pairs: AWG24, 4-pair Cable

Item	Appearance	Recommended manufacturer	Model
Cables	-	Hitachi Metals, Ltd.	NETSTAR-C5E SAB 0.5 x 4P CP *
Cables	-	Kuramo Electric Co.	KETH-SB *
RJ45 Connectors	-	Panduit Corporation	MPS588-C *

*We recommend you to use above cable and connector together.

■Peripheral Devices (External Regeneration Resistors, Reactors, Mounting Brackets) External Regeneration Resistors

Specifications	Model
80 W 50 Ω	R88A-RR08050S
80 W 100 Ω	R88A-RR080100S
220 W 47 Ω	R88A-RR22047S1
500 W 20 Ω	R88A-RR50020S

Reactors

	Spe	ecifications		
General-purpose Inputs	MECHATROLINK-II Communications	EtherCAT Communications	Linear Motor with built-in EtherCAT communications	Model
R88D-KTA5L/-KT01H (For single-phase input)	R88D-KNA5L-ML2/-KN01H-ML2 (For single-phase input)	R88D-KNA5L-ECT/-KN01H-ECT (For single-phase input)	R88D-KN01H-ECT-L (For single-phase input)	3G3AX-DL2002
R88D-KT01L/-KT02H (For single-phase input)	R88D-KN01L-ML2/-KN02H-ML2 (For single-phase input)	R88D-KN01L-ECT/-KN02H-ECT (For single-phase input)	R88D-KN01L-ECT-L/-KN02H-ECT-L (For single-phase input)	3G3AX-DL2004
R88D-KT02L/-KT04H (For single-phase input)	R88D-KN02L-ML2/-KN04H-ML2 (For single-phase input)	R88D-KN02L-ECT/-KN04H-ECT (For single-phase input)	R88D-KN02L-ECT-L/-KN04H-ECT-L (For single-phase input)	3G3AX-DL2007
R88D-KT04L/-KT08H/ -KT10H (For single-phase input)	R88D-KN04L-ML2/-KN08H-ML2/ -KN10H-ML2 (For single-phase input)	R88D-KN04L-ECT/-KN08H-ECT/ -KN10H-ECT (For single-phase input)	R88D-KN04L-ECT-L/-KN08H-ECT-L/ -KN10H-ECT-L (For single-phase input)	3G3AX-DL2015
R88D-KT15H (For single-phase input)	R88D-KN15H-ML2 (For single-phase input)	R88D-KN15H-ECT (For single-phase input)	R88D-KN15H-ECT-L (For single-phase input)	3G3AX-DL2022
R88D-KT01H/-KT02H/ -KT04H/-KT08H/ -KT10H/-KT15H (For three-phase input)	R88D-KN01H-ML2/-KN02H-ML2/ -KN04H-ML2/-KN08H-ML2/ -KN10H-ML2/-KN15H-ML2 (For three-phase input)	R88D-KN01H-ECT/-KN02H-ECT/ -KN04H-ECT/KN08H-ECT/ -KN10H-ECT/-KN15H-ECT (For three-phase input)	R88D-KN01H-ECT-L/-KN02H-ECT-L/ -KN04H-ECT-L/-KN08H-ECT-L/ -KN10H-ECT-L/-KN15H-ECT-L (For three-phase input)	3G3AX-AL2025
R88D-KT20H/-KT30H	R88D-KN20H-ML2/-KN30H-ML2	R88D-KN20H-ECT/-KN30H-ECT	-	3G3AX-AL2055
R88D-KT50H	R88D-KN50H-ML2	R88D-KN50H-ECT	-	3G3AX-AL2110
R88D-KT06F/-KT10F/-KT15F	R88D-KN06F-ML2/-KN10F-ML2/ -KN15F-ML2	R88D-KN06F-ECT/-KN10F-ECT/ -KN15F-ECT	R88D-KN06F-ECT-L/-KN10F-ECT-L/ -KN15F-ECT-L	3G3AX-AL4025
R88D-KT20F/-KT30F	R88D-KN20F-ML2/-KN30F-ML2	R88D-KN20F-ECT/-KN30F-ECT	R88D-KN20F-ECT-L/-KN30F-ECT-L	3G3AX-AL4055
R88D-KT50F	R88D-KN50F-ML2	R88D-KN50F-ECT	-	3G3AX-AL4110
R88D-KT75H/-KT150F	-	R88D-KT75H-ECT/-KT150F-ECT	-	3G3AX-AL4220

Mounting Brackets (L Brackets for Rack Mounting)

Specifications				
General-purpose Inputs	MECHATROLINK-II Communications	EtherCAT Communications	Linear Motor with built-in EtherCAT communications	Model
R88D-KTA5L/-KT01L/ -KT01H/-KT02H	R88D-KNA5L-ML2/-KN01L-ML2/ -KN01H-ML2/-KN02H-ML2	R88D-KNA5L-ECT/-KN01L-ECT/ -KN01H-ECT/-KN02H-ECT	R88D-KN01L-ECT-L/-KN01H-ECT-L/ -KN02H-ECT-L	R88A-TK01K
R88D-KT02L/-KT04H	R88D-KN02L-ML2/-KN04H-ML2	R88D-KN02L-ECT/-KN04H-ECT	R88D-KN02L-ECT-L/-KN04H-ECT-L	R88A-TK02K
R88D-KT04L/-KT08H	R88D-KN04L-ML2/-KN08H-ML2	R88D-KN04L-ECT/-KN08H-ECT	R88D-KN04L-ECT-L/-KN08H-ECT-L	R88A-TK03K
R88D-KT10H/KT15H/ -KT06F/-KT10F/-KT15F	R88D-KN10H-ML2/-KN15H-ML2/ -KN06F-ML2/-KN10F-ML2/ -KN15F-ML2	R88D-KN10H-ECT/-KN15H-ECT/ -KN06F-ECT/-KN10F-ECT/ -KN15F-ECT	R88D-KN10H-ECT-L/-KN15H-ECT-L/ -KN06F-ECT-L/-KN10F-ECT-L/ -KN15F-ECT-L	R88A-TK04K

Note: Mounting brackets are provided with Servo Drives of 2 to 15 kW.

■Software

How to Select Required Support Software for Your Controller

The required Support Software depends on the Controller to connect. Please check the following table when purchasing the Support Software.

Item	Omron PLC System	Omron Machine Automation Controller System
Controller	CS, CJ, CP, and other series	NJ-series
AC Servomotor/Drivers	 G5-series EtherCAT Communications EtherCAT Communications Linear Motor General-purpose input type(PulseTrain or Analog inputs) MECHATROLINK-II Communications 	G5-seriesEtherCAT Communications (Unit version 2.1 or later recommended)EtherCAT Communications Linear Motor
Software	FA Intergrated Tool Package CX-One	Automation Software Sysmac Studio

■FA Integrated Tool Package CX-One

Product name	Specifications	Number of licenses	Media	Model	Standards
FA Integrated Tool Package CX-One Ver. 4.⊡	 The CX-One is a comprehensive software package that integrates Support Software for OMRON PLCs and components. CX-One runs on following OS. OS: Windows 7 (32-bit/64-bit version) / Windows 8 (32-bit/64-bit version) / Windows 8.1 (32-bit/64-bit version) / Windows 10 (32-bit/64-bit version) CX-One Version.4. includes CX-Drive Ver.2. For details, refer to the CX-One catalog (Cat. No. R134). 	1 license *	DVD	CXONE-AL01D-V4	-

* Multi licenses (3, 10, 30, or 50 licenses) and DVD media without licenses are also available for the CX-One.

■Automation Software Sysmac Studio

Please purchase a DVD and required number of licenses the first time you purchase the Sysmac Studio. DVDs and licenses are available individually. Each model of licenses does not include any DVD.

Product name	Specifications	Number of licenses	Media	Model	Standards
	The Sysmac Studio is the software that provides an integrated environment for setting, programming, debugging and maintenance of machine automation controllers including the NJ/NX-series CPU Units, NY-	_ (Media only)	Sysmac Studio (32 bit) DVD	SYSMAC-SE200D	-
Sysmac Studio Standard Edition Ver.1.	series Industrial PC, EtherCAT Slave, and the HMI. Sysmac Studio runs on the following OS. *1 Windows 7 (32-bit/64-bit version) / Windows 8.1 (32-bit/ 64-bit version) / Windows 10 (32-bit/64-bit version) / Windows 11 (64-bit version) The Sysmac Studio Standard Edition DVD includes	_ (Media only)	Sysmac Studio (64 bit) DVD	SYSMAC-SE200D-64	-
	Support Software to set up EtherNet/IP Units, DeviceNet slaves, Serial Communications Units, and Support Software for creating screens on HMIs (CX- Designer). For details, refer to your OMRON website.	1 license *2	-	SYSMAC-SE201L	-

***1.** Model "SYSMAC-SE200D-64" runs on Windows 10 (64 bit) or higher.

***2.** Multi licenses are available for the Sysmac Studio (3, 10, 30, or 50 licenses).

Combination table

AC Servo Drive and Servomotor Combinations (3,000 r/min, 2,000 r/min, 1,500r/min, 1,000 r/min)

<Cylinder Type> ●3,000-r/min servomotors

Dama Oranaka		Servo Drive Model Num	bers		Servomotor Model Numbers			
Power Supply Voltage	General-purpose Inputs	MECHATROLINK-II	EtherCAT	Output	With incremental encoder	With absolute encoder		
	R88D-KTA5L	R88D-KNA5L-ML2	R88D-KNA5L-ECT	50 W	R88M-K05030H-	R88M-K05030T-		
Single-phase 100 to 120 VAC	R88D-KT01L	R88D-KN01L-ML2	R88D-KN01L-ECT	100 W	R88M-K10030L-	R88M-K10030S-		
	R88D-KT02L	R88D-KN02L-ML2	R88D-KN02L-ECT	200 W	R88M-K20030L-	R88M-K20030S-		
	R88D-KT04L	R88D-KN04L-ML2	R88D-KN04L-ECT	400 W	R88M-K40030L-	R88M-K40030S-		
	R88D-KT01H *	R88D-KN01H-ML2 *	R88D-KN01H-ECT *	50 W	R88M-K05030H-🗆 🛠	R88M-K05030T-🗆 🛠		
-	R88D-KT01H	R88D-KN01H-ML2	R88D-KN01H-ECT	100 W	R88M-K10030H-	R88M-K10030T-		
Single-phase/	R88D-KT02H	R88D-KN02H-ML2	R88D-KN02H-ECT	200 W	R88M-K20030H-	R88M-K20030T-		
three-phase	R88D-KT04H	R88D-KN04H-ML2	R88D-KN04H-ECT	400 W	R88M-K40030H-	R88M-K40030T-		
200 to 240 VAC	R88D-KT08H	R88D-KN08H-ML2	R88D-KN08H-ECT	750 W	R88M-K75030H-	R88M-K75030T-		
	R88D-KT15H *	R88D-KN15H-ML2 *	R88D-KN15H-ECT *	1 kW	R88M-K1K030H-🗆 🛠	R88M-K1K030T-🗆 *		
	R88D-KT15H	R88D-KN15H-ML2	R88D-KN15H-ECT	1.5 kW	R88M-K1K530H-	R88M-K1K530T-		
	R88D-KT20H	R88D-KN20H-ML2	R88D-KN20H-ECT	2 kW	R88M-K2K030H-	R88M-K2K030T-		
Three-phase	R88D-KT30H	R88D-KN30H-ML2	R88D-KN30H-ECT	3 kW	R88M-K3K030H-	R88M-K3K030T-		
200 to 240 VAC	R88D-KT50H	R88D-KN50H-ML2	R88D-KN50H-ECT *	4 kW	R88M-K4K030H-	R88M-K4K030T-		
	R88D-KT50H	R88D-KN50H-ML2	R88D-KN50H-ECT	5 kW	R88M-K5K030H-	R88M-K5K030T-		
	R88D-KT10F	R88D-KN10F-ML2	R88D-KN10F-ECT *	750 W	R88M-K75030F-	R88M-K75030C-		
	R88D-KT15F *	R88D-KN15F-ML2 *	R88D-KN15F-ECT *	1 kW	R88M-K1K030F-🗆 🛠	R88M-K1K030C-🗆 *		
Three-phase 400 to 480 VAC	R88D-KT15F	R88D-KN15F-ML2	R88D-KN15F-ECT	1.5 kW	R88M-K1K530F-	R88M-K1K530C-		
	R88D-KT20F	R88D-KN20F-ML2	R88D-KN20F-ECT	2 kW	R88M-K2K030F-	R88M-K2K030C-		
	R88D-KT30F	R88D-KN30F-ML2	R88D-KN30F-ECT	3 kW	R88M-K3K030F-	R88M-K3K030C-		
	R88D-KT50F	R88D-KN50F-ML2	R88D-KN50F-ECT *	4 kW	R88M-K4K030F-	R88M-K4K030C-		
	R88D-KT50F	R88D-KN50F-ML2	R88D-KN50F-ECT	5 kW	R88M-K5K030F-	R88M-K5K030C-		

●1,500r/min, 2,000-r/min servomotors

Power Supply		Servo Drive Model Num	ibers		Servomotor Model	Numbers
Voltage	General-purpose Inputs	MECHATROLINK-II	EtherCAT	Output	With incremental encoder	With absolute encoder
Single-phase/	R88D-KT10H	R88D-KN10H-ML2	R88D-KN10H-ECT	1 kW	R88M-K1K020H-	R88M-K1K020T-
three-phase 200 to 240 VAC	R88D-KT15H	R88D-KN15H-ML2	R88D-KN15H-ECT	1.5 kW	R88M-K1K520H-	R88M-K1K520T-
	R88D-KT20H	R88D-KN20H-ML2	R88D-KN20H-ECT	2 kW	R88M-K2K020H-	R88M-K2K020T-
	R88D-KT30H	R88D-KN30H-ML2	R88D-KN30H-ECT	3 kW	R88M-K3K020H-	R88M-K3K020T-
	R88D-KT50H *	R88D-KN50H-ML2 *	R88D-KN50H-ECT *	4 kW	R88M-K4K020H-🗆 🛠	R88M-K4K020T-🗆 *
Three-phase 200 to 240 VAC	R88D-KT50H	R88D-KN50H-ML2	R88D-KN50H-ECT	5 kW	R88M-K5K020H-	R88M-K5K020T-
200 10 240 VAC	R88D-KT75H	-	R88D-KN75H-ECT	7.5 kW	_	R88M-K7K515T-
	R88D-KT150H *	-	R88D-KN150H-ECT *	11 kW	-	R88M-K11K015T-🗆 *
	R88D-KT150H	-	R88D-KN150H-ECT	15 kW	-	R88M-K15K015T-
	R88D-KT06F	R88D-KN06F-ML2	R88D-KN06F-ECT*	400 W	R88M-K40020F-	R88M-K40020C-
	R88D-KT06F	R88D-KN06F-ML2	R88D-KN06F-ECT	600 W	R88M-K60020F-	R88M-K60020C-
	R88D-KT10F	R88D-KN10F-ML2	R88D-KN10F-ECT	1 kW	R88M-K1K020F-	R88M-K1K020C-
	R88D-KT15F	R88D-KN15F-ML2	R88D-KN15F-ECT	1.5 kW	R88M-K1K520F-	R88M-K1K520C-
	R88D-KT20F	R88D-KN20F-ML2	R88D-KN20F-ECT	2 kW	R88M-K2K020F-	R88M-K2K020C-
Three-phase 400 to 480 VAC	R88D-KT30F	R88D-KN30F-ML2	R88D-KN30F-ECT	3 kW	R88M-K3K020F-	R88M-K3K020C-
100 10 100 1710	R88D-KT50F *	R88D-KN50F-ML2 *	R88D-KN50F-ECT *	4 kW	R88M-K4K020F-🗆 🛠	R88M-K4K020C-🗆 🛠
	R88D-KT50F	R88D-KN50F-ML2	R88D-KN50F-ECT	5 kW	R88M-K5K020F-	R88M-K5K020C-
	R88D-KT75F	-	R88D-KN75F-ECT	7.5 kW	-	RR88M-K7K515C-
-	R88D-KT150F *	-	R88D-KN150F-ECT *	11 kW	-	R88M-K11K015C-🗆 *
	R88D-KT150F	-	R88D-KN150F-ECT	15 kW	-	R88M-K15K015C-

* Please use the Servo Drive and Servomotor in this combination although their capacity is not same.

AC Servomotor/Drive G5-series

●1,000-r/min servomotors

Power Supply Voltage		Servo Drive Model Num	bers		Servomotor Model Numbers			
	General-purpose Inputs	MECHATROLINK-II	EtherCAT	Output	With incremental encoder	With absolute encoder		
Single-phase/ three-phase 200 to 240 VAC	R88D-KT15H *	R88D-KN15H-ML2 *	R88D-KN15H-ECT *	900 W	R88M-K90010H-🗆 *	R88M-K90010T-🗆 *		
	R88D-KT30H *	R88D-KN30H-ML2 *	R88D-KN30H-ECT *	2 kW	R88M-K2K010H-🗆 🛠	R88M-K2K010T-🗆 *		
Three-phase	R88D-KT50H *	R88D-KN50H-ML2 *	R88D-KN50H-ECT *	3 kW	R88M-K3K010H-🗆 🛠	R88M-K3K010T-🗆 *		
200 to 240 VAC	R88D-KT50H *	-	R88D-KN50H-ECT *	4.5 kW	-	R88M-K4K510T-🗆 *		
	R88D-KT75H *	-	R88D-KN75H-ECT *	6 kW	-	R88M-K6K010T-🗆 *		
	R88D-KT15F *	R88D-KN15F-ML2 *	R88D-KN15F-ECT *	900 W	R88M-K90010F-🗆 🛠	R88M-K90010C-🗆 *		
	R88D-KT30F *	R88D-KN30F-ML2 *	R88D-KN30F-ECT *	2 kW	R88M-K2K010F-🗆 🛠	R88M-K2K010C-🗆 *		
Three-phase 400 to 480 VAC	R88D-KT50F *	R88D-KN50F-ML2 *	R88D-KN50F-ECT *	3 kW	R88M-K3K010F-🗆 *	R88M-K3K010C-🗆 *		
	R88D-KT50F *	_	R88D-KN50F-ECT *	4.5 kW	_	R88M-K4K510C-🗆 *		
	R88D-KT75F *	_	R88D-KN75F-ECT *	6 kW	_	R88M-K6K010C-🗆 *		

* Please use the Servo Drive and Servomotor in this combination although their capacity is not same.

AC Servomotor and Decelerator Combinations (3,000 r/min, 2,000 r/min, 1,000 r/min)

<Cylinder Type> ●3,000-r/min servomotors

Motor model	1/5	1/11 (1/9 for flange size No.11)	1/21	1/33	1/45
R88M-K05030	R88G-HPG11B05100B	R88G-HPG11B09050B (Gear ratio 1/9)	R88G-HPG14A21100B	R88G-HPG14A33050B	R88G-HPG14A45050B
R88M-K10030		R88G-HPG14A11100B		R88G-HPG20A33100B	R88G-HPG20A45100B
R88M-K20030	R88G-HPG14A05200B	R88G-HPG14A11200B	R88G-HPG20A21200B	R88G-HPG20A33200B	R88G-HPG20A45200B
R88M-K40030	R88G-HPG14A05400B	R88G-HPG20A11400B	R88G-HPG20A21400B	R88G-HPG32A33400B	R88G-HPG32A45400B
R88M-K75030H/T (200 V)	R88G-HPG20A05750B	R88G-HPG20A11750B	R88G-HPG32A21750B	R88G-HPG32A33750B	R88G-HPG32A45750B
R88M-K75030F/C (400 V)		R88G-HPG32A112K0B□	R88G-HPG32A211K5B	R88G- HPG32A33600SB (Also used with R88M- K60020	R88G-HPG50A451K5B
R88M-K1K030					
R88M-K1K530				R88G-HPG50A332K0B	
R88M-K2K030			R88G-HPG50A212K0B		-
R88M-K3K030	R88G-HPG32A053K0B	R88G-HPG50A113K0B	R88G-HPG50A213K0B	-	-
R88M-K4K030	R88G-HPG32A054K0B	R88G-HPG50A115K0B	-	-	-
R88M-K5K030	R88G-HPG50A055K0B		-	-	-

●2,000-r/min servomotors

Motor model	1/5	1/11	1/21 (1/20 for flange size No.65)	1/33 (1/25 for flange size No.65)	1/45
R88M-K40020 (Only 400 V)	R88G-HPG32A052K0B□ (Also used with R88M-	R88G-HPG32A112K0B□ (Also used with R88M-	R88G-HPG32A211K5B□ (Also used with R88M-	R88G-	R88G- HPG32A45400SB□
R88M-K60020 (Only 400 V)	K2K030	K2K030□)	K1K5030□)	HPG32A33600SB□	R88G-HPG50A451K5B (R88M-K1K530)
R88M-K1K020	R88G-HPG32A053K0B	R88G- HPG32A112K0SB□	R88G- HPG32A211K0SB□	- R88G-	R88G- HPG50A451K0SB□
R88M-K1K520	(Also used with R88M-		R88G-HPG50A213K0B	HPG50A332K0SB	-
R88M-K2K020	— K3K030□)		(Also used with R88M- K3K030□)		-
R88M-K3K020□	R88G-HPG32A054K0B□ (Also used with R88M- K4K030□)	R88G-HPG50A115K0B⊟ (Also used with R88M- K5K030□)	R88G- HPG50A213K0SB□	R88G- HPG65A253K0SB□	_
R88M-K4K020	R88G-	R88G- R88G-		R88G-	-
R88M-K5K020	HPG50A055K0SB	HPG50A115K0SB	HPG65A205K0SB	HPG65A255K0SB	-

●1,000-r/min servomotors

Motor model	1/5	1/11	1/21 (1/20 for flange size No.65)	1/33 (1/25 for flange size No.65)
R88M-K90010	R88G-HPG32A05900TB	R88G-HPG32A11900TB	R88G-HPG50A21900TB	R88G-HPG50A33900TB
R88M-K2K010	R88G-HPG32A052K0TB	R88G-HPG50A112K0TB	R88G-HPG50A212K0TB	R88G-HPG65A255K0SB
R88M-K3K010□	R88G-HPG50A055K0SB (Also used with R88M- K5K020	R88G-HPG50A115K0SB (Also used with R88M- K5K020□)	R88G-HPG65A205K0SB (Also used with R88M- K5K020□)	(Also used with R88M- K5K020□)

Linear Motor and AC Servo Drive Linear Motor Type Combinations

●Iron-core Linear Motor type

Linear Motor Model Numbers	Power Supply Voltage (V)	Servo Drive Model Numbers	Maximum speed (m/s)
	100	R88D-KN01L-ECT-L	2.5
R88L-EC-FW-0303-ANPC	200	R88D-KN02H-ECT-L	5
	400	R88D-KN06F-ECT-L	10
	100	R88D-KN02L-ECT-L	2.5
R88L-EC-FW-0306-ANPC	200	R88D-KN04H-ECT-L	5
	400	R88D-KN10F-ECT-L	10
	100	R88D-KN04L-ECT-L	2
R88L-EC-FW-0606-ANPC	200	R88D-KN08H-ECT-L	4
	400	R88D-KN15F-ECT-L	8
R88L-EC-FW-0609-ANPC	200	R88D-KN10H-ECT-L	4
R08L-EC-FW-0009-ANFC	400	R88D-KN20F-ECT-L	8
R88L-EC-FW-0612-ANPC	200	R88D-KN15H-ECT-L	4
R00L-EC-FW-0012-ANFC	400	R88D-KN30F-ECT-L	8
R88L-EC-FW-1112-ANPC	200	R88D-KN15H-ECT-L	2
NOOL-LO-I W-TTIZ-ANFC	400	R88D-KN30F-ECT-L	4
R88L-EC-FW-1115-ANPC	200	R88D-KN15H-ECT-L	2
ROOL-EC-FW-TITS-ANPC	400	R88D-KN30F-ECT-L	4

Ironless Linear Motor type

Linear Motor Model Numbers	Power Supply Voltage (V)	Servo Drive Model Numbers	Maximum speed (m/s)
R88L-EC-GW-0303-ANPS	100	R88D-KN01L-ECT-L	8
R00L-EC-GW-0303-ANF3	200	R88D-KN02H-ECT-L	16
R88L-EC-GW-0306-ANPS	100	R88D-KN04L-ECT-L	8
R00L-EC-GW-0300-ANF3	200	R88D-KN08H-ECT-L	16
R88L-EC-GW-0309-ANPS	200	R88D-KN10H-ECT-L	16
	100	R88D-KN01L-ECT-L	2.2
R88L-EC-GW-0503-ANPS	200	R88D-KN01H-ECT-L	4.4
R88L-EC-GW-0506-ANPS	100	R88D-KN02L-ECT-L	2.2
R00L-EC-GW-0500-ANPS	200	R88D-KN04H-ECT-L	4.4
R88L-EC-GW-0509-ANPS	100	R88D-KN04L-ECT-L	2.2
R00L-EC-GW-0509-ANPS	200	R88D-KN08H-ECT-L	4.4
R88L-EC-GW-0703-ANPS	100	R88D-KN02L-ECT-L	1.2
R00L-EC-GW-0703-ANF3	200	R88D-KN04H-ECT-L	2.4
R88L-EC-GW-0706-ANPS	100	R88D-KN04L-ECT-L	1.2
ROOL-EC-GVV-0700-ANPS	200	R88D-KN08H-ECT-L	2.4
R88L-EC-GW-0709-ANPS	200	R88D-KN10H-ECT-L	2.4

Note: The maximum operation speed is limited by considering the guide mechanism, encoder, and other aspects. If it is 5 m/s or higher, please consult with your OMRON representative.

Controller Combinations

● Position Control unit ,Servo Relay Units and Cables

Select the Servo Relay Unit and Cable according to the model number of the Position Control Unit being used.

osition Control Unit	Positi	on Control Unit Cable	Se	ervo Relay Unit	Servo Drive Cable	
CS1W-NC113		XW2Z-□□□J-A6		W2B-20J6-1B		
C200HW-NC113 *		XVV2Z-LILIJ-A6	~	WZB-20J6-1B		
CS1W-NC213						
CS1W-NC413		XW2Z-□□□J-A7		W2B-40J6-2B		
C200HW-NC213 *		AVVZZ-LILIJ-AI	^	VV2D-40J0-2D		
C200HW-NC413 *						
CS1W-NC133	>	(W2ZJ-A10	X	W2B-20J6-1B		
CS1W-NC233		(W2Z-□□□J-A11	· · · · · · · · · · · · · · · · · · ·	W2B-40J6-2B	XW2Z-DDJ-B25	
CS1W-NC433		(WZZ-LLLJ-ATT	^	WZD-4030-2D		
CJ1W-NC113	>	(W2Z-🗆 J-A14	X	W2B-20J6-1B		
CJ1W-NC213	XW2Z-□□□J-A15		×	W2B-40J6-2B		
CJ1W-NC413	,	WZZ-00-A15	~	WZD-4030-ZD		
CJ1W-NC133	>	(W2Z-🗆 J-A18	X	W2B-20J6-1B		
CJ1W-NC233	,	XW2Z-□□□J-A19		W2B-40J6-2B		
CJ1W-NC433	,	WZZ-LLLJ-A19		WZD-4030-ZD		
CJ2M-CPU31 CJ2M-CPU32 CJ2M-CPU33 CJ2M-CPU34 CJ2M-CPU35				XW2B-20J6-8A		
CJ2M-CPU11 CJ2M-CPU12 CJ2M-CPU13 CJ2M-CPU13 CJ2M-CPU14 CJ2M-CPU15		(W2Z-□□□J-A33	For 2 axis XW2B-40J6-9A		XW2Z-□□□J-B31	
FQM1-MMP22	General- purpose I/O	XW2ZJ-A28			XW2Z-□□□J-B26	
	Special I/O	XW2Z-00J-A30	~	W2B-80J7-12A		
FQM1-MMA22	General- purpose I/O	XW2Z-00J-A28			XW2Z-□□□J-B27	
	Special I/O	XW2Z-DDJ-A31				

* C200HW-NC was discontinued.

Note: 1. Insert the cable length into the boxes in the model number (
D
D
). Position Control Unit cables come in two lengths: 0.5 m and 1 m (some are also available in lengths of 2 m). Servo Driver Cables also come in two lengths: 1 m and 2 m.

2. Two Servo Driver Cables are required if 2-axis control is performed using one Position Control Unit.

3. Direct cable is available for CJ1W-NC 4 Position Control Unit (High-Speed type).

Specifications	The number of axes	Model
For CJ1W-NC214/-NC414 (open collector output type)	1 axis	XW2Z-DDJ-G13
For CJ1W-NC214/-NC414 (open collector output type)	2 axis	XW2Z-□□□J-G5
For CJ1W-NC234/-NC434 (line-driver output type)	1 axis	XW2Z-🗆 J-G9
For CJ1W-NC234/-NC434 (line-driver output type)	2 axis	XW2Z-□□□J-G1

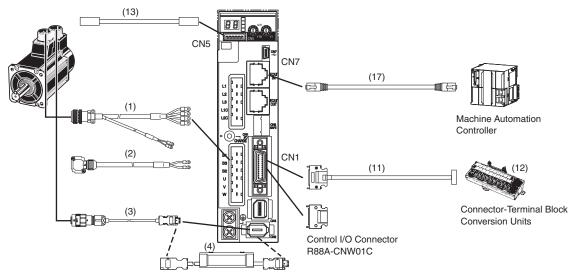
Motion Control Unit Cables

There are special cables for 1-axis and 2-axis Motion Control Unit operation. Select the appropriate cable for the number of axes to be connected.

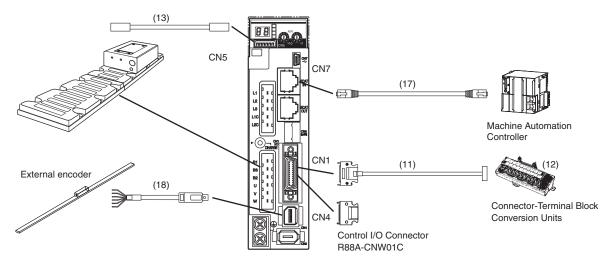
Motion Control Unit	Cable		Remarks
CS1W-MC221-V1	For 1 axis	R88A-CPG	The □□□ digits in the model number indicate the cable length. Motion Control Unit Cables come in four lengths: 1 m, 2 m, 3 m, and 5 m.
CS1W-MC421-V1	For 2 axis	R88A-CPG	Example model number for 2-m 1-axis cable: R88A-CPG002M1

Cable Combinations

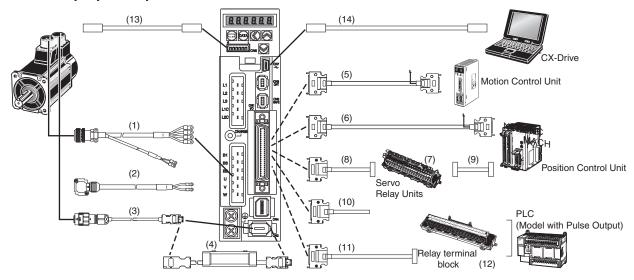
EtherCAT Communications

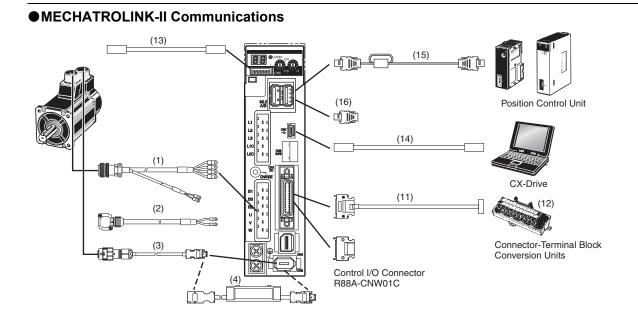


• EtherCAT Communications Linear Motor Type



•General-purpose Input





AC Servomotor/Drive G5-series

Servomotor Power Cables (For CNB)

Symbol			Name	Connected to	Model	Description
				[100 V] [200 V] Cylindrical Servomotors, 3,000 r/min, 50 to 750 W	R88A-CAKA S The empty boxes in the model number are for the cable length. The cable can be 3, 5, 10, 15, 20, 30, 40, or 50 m long.	(50) L [Servomotor Connector] Angle plug: JUN8FT04SJ1 (Japan Aviation Electronics Industry, Contact pins: ST-TMH-S-CIB-3500-A534G (Japan Aviation Electronics Industry,
		Without Brakes	Standard Servomotor Power Cables for Servomotors without Brakes	[200 V] Cylindrical Servomotors, 3,000 r/min, 1 to 2 kW Cylindrical Servomotors, 2,000 r/min, 1 to 2 kW Cylindrical Servomotors, 1,000 r/min, 900 W [400 V] Cylindrical Servomotors, 3,000 r/min, 750 W to 2 kW Cylindrical Servomotors, 2,000 r/min, 400 W to 2 kW Cylindrical Servomotors, 1,000 r/min, 900 W	R88A-CAGB S The empty boxes in the model number are for the cable length. The cable can be 3, 5, 10, 15, 20, 30, 40, or 50 m long.	(70) L [Servomotor Connector] Straight plug: N/MS3106B20-4S (Japan Aviation Electronics Industry, UMS3057-12A (Japan Aviation Electronics Industry,
(1)	Non-flexible Cables			[200 V] [400 V] Cylindrical Servomotors, 3,000 r/min, 3 to 5 kW Cylindrical Servomotors, 2,000 r/min, 3 to 5 kW Cylindrical Servomotors, 1,000 r/min, 2 to 4.5 kW	R88A-CAGD S The empty boxes in the model number are for the cable length. The cable can be 3, 5, 10, 15, 20, 30, 40, or 50 m long.	(70) L Straight plug: NMS3106B22-22S (Japan Aviation Electronics Industry, N/MS3057-12A (Japan Aviation Electronics Industry,
				[200 V] [400 V] Cylindrical Servomotors, 1,500 r/min, 7.5 kW Cylindrical Servomotors, 1,000 r/min, 6 kW	R88A-CAGE S The empty boxes in the model number are for the cable length. The cable can be 3, 5, 10, 15, 20, 30, 40, or 50 m long.	L [Servomotor Connector] Straight plug: N/MS3106B32-175 (Japan Aviation Electronics Industry, T M/MS3057-20A (Japan Aviation Electronics Industry, (Japan Aviation Electronics Industry, (Japan Aviation Electronics Industry,
	No				rs of 6 to 15 kW. When using	nd the brake on 100-V and 200-V, 3,000-r/min Servomotors of 50 a Servomotor with a brake, two cables are required: a Power Ca
		With Brakes		[200 V] Cylindrical Servomotors, 3,000 r/min, 1 to 2 kW Cylindrical Servomotors, 2,000 r/min, 1 to 2 kW Cylindrical Servomotors, 1,000 r/min, 900 W	R88A-CAGB B The empty boxes in the model number are for the cable length. The cable can be 3, 5, 10, 15, 20, 30, 40, or 50 m long.	(70) L [Servomotor Connector] Straight plug: NVMS3106B20-18S (Japan Aviation Electronics Industry, Cable clamp: NVMS3057-12A (Japan Aviation Electronics Industry,
				[400 V] Cylindrical Servomotors, 3,000 r/min, 750W to 2 kW Cylindrical Servomotors, 2,000 r/min, 400 W to 2 kW Cylindrical Servomotors, 1,000 r/min, 900 W	R88A-CAKF B The empty boxes in the model number are for the cable length. The cable can be 3, 5, 10, 15, 20, 30, 40, or 50 m long.	(70) L [Servomotor Connector] Straight plug: NMS3106B24-11S (Japan Aviation Electronics Industry, Cable clamp: NMS3057-16A (Japan Aviation Electronics Industry,
				[200 V] [400 V] Cylindrical Servomotors, 3,000 r/min, 3 to 5 kW Cylindrical Servomotors, 2,000 r/min, 3 to 5 kW Cylindrical Servomotors, 1,000 r/min, 2 to 3 kW	R88A-CAGD B The empty boxes in the model number are for the cable length. The cable can be 3, 5, 10, 15, 20, 30, 40, or 50 m long.	(70) L Straight plug: NMS3106B24-11S (Japan Aviation Electronics Industry, NMS3057-16A (Japan Aviation Electronics Industry,

Note: Insert the cable length into the boxes in the model number of cables. (3 m: 003, 5 m: 005, 10 m: 010)

AC Servomotor/Drive G5-series

Symbol			Name	Connected to	Model	Description
				[100 V] [200 V] Cylindrical Servomotors, 3,000 r/min, 50 to 750 W	R88A-CAKA SR The empty boxes in the model number are for the cable length. The cable can be 3, 5, 10, 15, 20, 30, 40, or 50 m long.	(50) L [Servomotor Connector] Angle plug: JN8FT04SJ1 (Japan Aviation Electronics Industry, Ltd.) ST-TMH-S-C1B-3500-A534G (Japan Aviation Electronics Industry, Ltd.)
		Without Brakes	Robot Servemotor Power Cables for Servomotors without Brakes	[200 V] Cylindrical Servomotors, 3,000 r/min, 1 to 2 kW Cylindrical Servomotors, 2,000 r/min, 1 to 2 kW Cylindrical Servomotors, 1,000 r/min, 900 W [400 V] Cylindrical Servomotors, 3,000 r/min, 750 W to 2 kW Cylindrical Servomotors, 2,000 r/min, 400 W to 2 kW Cylindrical Servomotors, 1,000 r/min, 900 W	R88A-CAGB SR The empty boxes in the model number are for the cable length. The cable can be 3, 5, 10, 15, 20, 30, 40, or 50 m long.	(70) L [Servomotor Connector] Straight plug: NMS3106B20-4S (Japan Aviation Electronics Industry, Ltd.)
(1)	Flexible Cables			[200 V] [400 V] Cylindrical Servomotors, 3,000 r/min, 3 to 5 kW Cylindrical Servomotors, 2,000 r/min, 3 to 5 kW Cylindrical Servomotors, 1,000 r/min, 2 to 4.5 kW	R88A-CAGD SR The empty boxes in the model number are for the cable length. The cable can be 3, 5, 10, 15, 20, 30, 40, or 50 m long.	(70) L [Servomotor Connector] Straight plug: N/MS3106B22-22S (Japan Aviation Electronics Industry, Ltd.) ECable clamp: N/MS3057-12A (Japan Aviation Electronics Industry, Ltd.)
(1)	Flexible				rs of 6 to 15 kW. When using	nd the brake on 100-V and 200-V, 3,000-r/min Servomotors of 50 to a Servomotor with a brake, two cables are required: a Power Cable
				[200 V] Cylindrical Servomotors, 3,000 r/min, 1 to 2 kW Cylindrical Servomotors, 2,000 r/min, 1 to 2 kW Cylindrical Servomotors, 1,000 r/min, 900 W	R88A-CAGB BR The empty boxes in the model number are for the cable length. The cable can be 3, 5, 10, 15, 20, 30, 40, or 50 m long.	(70) E Straight plug: NMS3106B20-18S (Japan Aviation Electronics Industry, Ltd.) MMS3057-12A (Japan Aviation Electronics Industry, Ltd.)
		th Brake	Robot Servomotor Power Cables for Servomotors with Brakes	[400 V] Cylindrical Servomotors, 3,000 r/min, 750W to 2 kW Cylindrical Servomotors, 2,000 r/min, 400 W to 2 kW Cylindrical Servomotors, 1,000 r/min, 900 W	R88A-CAKF BR The empty boxes in the model number are for the cable length. The cable can be 3, 5, 10, 15, 20, 30, 40, or 50 m long.	(70) Straight plug: NMS3106B24-11S (Japan Aviation Electronics Industry, Ltd.) NMS3057-16A (Japan Aviation Electronics Industry, Ltd.)
				[200 V] [400 V] Cylindrical Servomotors, 3,000 r/min, 3 to 5 kW Cylindrical Servomotors, 2,000 r/min, 3 to 5 kW Cylindrical Servomotors, 1,000 r/min, 2 to 3 kW	R88A-CAGD BR The empty boxes in the model number are for the cable length. The cable can be 3, 5, 10, 15, 20, 30, 40, or 50 m long.	(70) L [Servomotor Connector] Straight plug: N/MS3106B24-11S Magna Aviation Electronics Industry, Ltd.) Cable clamp: L L L L L L L L L L L L L L L L L L L

Note: Insert the cable length into the boxes in the model number of cables. (3 m: 003, 5 m: 005, 10 m: 010)

Brake Cables

Symbol		Name	Connected to	Model	Description
	ole Cables	Brake Cables	[100 V] [200 V] Cylindrical Servomotors, 3,000 r/min, 50 to 750 W	R88A-CAKA The empty boxes in the model number are for the cable length. The cable can be 3, 5, 10, 15, 20, 30, 40, or 50 m long. (3 to 20 m: 4.4 dia 30 to 50 m: 5.4 dia)	(50) L [Servomotor Connector] Angle plug: JN4FT02SJ1-R (Japan Aviation Electronics Industry, Ltd.)
(2) appes	Non-flexible	(Non-flexible Cables)	[200 V] [400 V] Cylindrical Servomotors, 1,500 r/min, 7.5 to 15 kW 1,000 r/min, 6 kW	R88A-CAGE B The empty boxes in the model number are for the cable length. The cable can be 3, 5, 10, 15, 20, 30, 40, or 50 m long. (5.4 dia)	(70) L [Servomotor Connector] Angle plug: N/MS3106B14S-2S (Japan Aviation Electronics Industry, Ltd Connector pins: N/MS3057-6A (Japan Aviation Electronics Industry, Ltd
	Flexible Cables	Brake Cables (Flexible Cables)	[100 V] [200 V] Cylindrical Servomotors, 3,000 r/min, 50 to 750 W	R88A-CAKA The empty boxes in the model number are for the cable length. The cable can be 3, 5, 10, 15, 20, 30, 40, or 50 m long. (3 to 20 m: 4.4 dia 30 to 50 m: 6.1 dia)	(70) L (70) L (30) G (30) G

Note: Insert the cable length into the boxes in the model number of cables. (3 m: 003, 5 m: 005, 10 m: 010)

AC Servomotor/Drive G5-series

Encoder Cables (for CN2)

Symbol		Name	Connected to	Model	Description
	Cables	Clanderd Encoder	Cylindrical Servomotors, 3,000 r/min, 50 to 750 W (Absolute encoder/ Incremental encoder)	R88A-CRKA The empty boxes in the model number are for the cable length. The cable can be 3, 5, 10, 15, 20, 30, 40, or 50 m long. (3 to 20 m: 5.2 dia 30 to 50 m: 6.8 dia)	[Servo Drive Connector] Connector: 55100-0670 (Molex Japan Co., Ltd.)
(3)	Non-flexible	Standard Encoder Cables with Connectors	Cylindrical Servomotors, 3,000 r/min, For 1 kW (200 V) For 750 W (400 V) Cylindrical Servomotors, 2,000 r/min, Cylindrical Servomotors, 1,000 r/min, (Absolute encoder/ Incremental encoder)	R88A-CRKC N The empty boxes in the model number are for the cable length. The cable can be 3, 5, 10, 15, 20, 30, 40, or 50 m long.	[Servo Drive Connector] Connector: 55100-0670 (Molex Japan Co., Ltd.) (Japan Aviation Electronics Industry, Ltd.) (Japan Aviation Electronics Industry, Ltd.)
		Robot Encoder Cables with Connectors	Cylindrical Servomotors, 3,000 r/min, 50 to 750 W (Absolute encoder/ Incremental encoder)	R88A-CRKA The empty boxes in the model number are for the cable length. The cable can be 3, 5, 10, 15, 20, 30, 40, or 50 m long. (3 to 20 m: 5.2 dia 30 to 50 m: 6.8 dia)	[Servo Drive Connector] L [Servomotor Connector] 55100-0670 (Molex Japan Co., Ltd.)
			Cylindrical Servomotors, 3,000 r/min, For 1 kW (200 V) For 750 W (400 V) Cylindrical Servomotors, 2,000 r/min, Cylindrical Servomotors, 1,000 r/min, (Absolute encoder/ Incremental encoder)	R88A-CRKC NR The empty boxes in the model number are for the cable length. The cable can be 3, 5, 10, 15, 20, 30, 40, or 50 m long. (3 to 20 m: 6.8 dia 30 to 50 m: 7.7 dia)	[Servo Drive Connector] Connector: 55100-0670 (Molex Japan Co., Ltd.) (Molex Japan Co., Ltd.) (Molex Japan Co., Ltd.) (Japan Aviation Electronics Industry, Ltd.) Contact: July 2222510000 (Japan Aviation Electronics Industry, Ltd.)

Note: Insert the cable length into the boxes in the model number of cables. (3 m: 003, 5 m: 005, 10 m: 010)

Absolute Encoder Backup Battery and Absolute Encoder Battery Cable

Symbol	Name	Specifications		Model	Description
		Battery not included	0.3 m	R88A-CRGD0R3C	43.5 300 43.5 90±5 110
(4)	(4) Absolute Encoder Battery Cable	One R88A-BAT01G Battery 0.3 m		R88A-CRGD0R3C-BS	
					Battery holder
	Absolute Encoder Backup Battery	_		R88A-BAT01G	-

Control Cables (for CN1)

Symbol		Name	Connected to		Model
(5)		Control Cables for Motion Control Units	Motion Control Units (for all SYSMAC CS1/C200H)	For 1 axis/ For 2 axis	R88A-CPG □ □ M The empty boxes in the model number are for the cable length. The cable can be 1, 2, 3, or 5 m long. The empty diamond in the model number is for the number of axes. One axis: 1, Two axes: 2
	Cables		Line-driver output type (High-speed type) for CJ1W-NC234/434	For 1 axis	XW2Z-□□]J-G9 The empty boxes in the model number are for the cable length. The cable can be 1, 5, or 10 m long.
	Control C	Direct connection cable for Position Control Unit (High-speed type)	Line-driver output type (High-speed type) for CJ1W-NC234/434	For 2 axis	XW2Z-□□J-G1 The empty boxes in the model number are for the cable length. The cable can be 1, 5, or 10 m long.
(6)			Open collector output type (High-speed type) for CJ1W-NC214/NC414	For 1 axis	XW2Z-□□J-G13 The empty boxes in the model number are for the cable length. The cable can be 1, or 3 m long.
			Open collector output type (High-speed type) for CJ1W-NC214/NC414	For 2 axis	XW2Z-□□□J-G5 The empty boxes in the model number are for the cable length. The cable can be 1, or 3 m long.

Note: Use the following codes in a for the cable length: 0.5 m: 050, 1 m: 100, 2 m: 200, 3 m: 300, 5 m: 500, and 10 m:10M. However, for General-purpose Control Cables, use "001" for a 1-m cable.

AC Servomotor/Drive G5-series

Symbol		Name		Connected to		Model
				Position Control Unit: For CJ1W-NC113/NC133 For CS1W-NC113/NC133 (For C200HW-NC113 *)	For 1 axis	XW2B-20J6-1B
(7)	(7)	Servo Relay Units		Position Control Unit: For CJ1W-NC213/NC233/NC413/NC433 For CS1W-NC213/NC233/NC413/NC433 (For C200HW-NC213/NC413 *)	For 2 axis	XW2B-40J6-2B
				For CJ1M-CPU21/CPU22/CPU23	For 1 axis	XW2B-20J6-8A
					For 2 axis	XW2B-40J6-9A
				For FQM1-MMA22 (Analog output) For FQM1-MMP22 (Pulse train output)	For 2 axis	XW2B-80J7-12A
				Position Control Unit: For CJ1W-NC 3, CS1W/C200HW-NC * (XW2B-20J6-1B, XW2B-40J6-2B)		XW2Z- The empty boxes in the model number are for the cable length. The cable can be 1, or 2 m long.
(8)			Servo Relay Unit Cables for	For CJ1M-CPU21/CPU22/CPU23 (XW2B-20J6-8A, XW2B-40J6-9A)		XW2ZJ-B31 The empty boxes in the model number are for the cable length. The cable can be 1, or 2 m long.
(8)			Servo Drives	For FQM1-MMA22 (Analog output) (XW2B-80J7-12A)		XW2ZJ-B27 The empty boxes in the model number are for the cable length. The cable can be 1, or 2 m long.
	r Cables	Carico		For FQM1-MMP22 (Pulse train output) (XW2B-80J7-12A)		XW2Z-□□J-B26 The empty boxes in the model number are for the cable length. The cable can be 1, or 2 m long.
	Relay Units/Connection			CJ1W line-driver output type for CJ1W-NC133	For 1 axis	XW2Z-□□J-A18 The empty boxes in the model number are for the cable length. The cable can be 0.5, or 1 m long.
	Relay Units			CJ1W line-driver output type for CJ1W-NC233/NC433	For 2 axis	XW2Z-□□J-A19 The empty boxes in the model number are for the cable length. The cable can be 0.5, or 1 m long.
	Servo I	Connection Cables		CS1W line-driver output type for CS1W-NC133	For 1 axis	XW2Z-□□J-A10 The empty boxes in the model number are for the cable length. The cable can be 0.5, or 1 m long.
				CS1W line-driver output type for CS1W-NC233/NC433	For 2 axis	XW2Z-□□□J-A11 The empty boxes in the model number are for the cable length. The cable can be 0.5, or 1 m long.
(9)			Servo Relay Unit Cables for Position Control Units	CJ1W open collector output type for CJ1W-NC113	For 1 axis	XW2Z-□□□J-A14 The empty boxes in the model number are for the cable length. The cable can be 0.5, or 1 m long.
				CJ1W open collector output type for CJ1W-NC213/NC413	For 2 axis	XW2Z-DJ-A15 The empty boxes in the model number are for the cable length. The cable can be 0.5, or 1 m long.
				CS1W/C200HW open collector output type for CS1W-NC113 for C200HW-NC113 *	For 1 axis	XW2Z-□□□J-A6 The empty boxes in the model number are for the cable length. The cable can be 0.5, or 1 m long.
				CS1W/C200HW open collector output type for CS1W-NC213/NC413 for C200HW-NC213/NC413 *	For 2 axis	XW2Z-□□]J-A7 The empty boxes in the model number are for the cable length. The cable can be 0.5, or 1 m long.
				CSW/C200HW open collector output type for CJ1M-CPU21/CPU22/CPU23	For 1 axis	XW2Z-□□□J-A33 The empty boxes in the model number are for the cable length. The cable can be 0.5, or 1 m long.

* C200HW-NC was discontinued. Note: Use the following codes in $\Box\Box\Box$ for the cable length: 0.5 m: 050, 1 m: 100, 2 m: 200, 3 m: 300, 5 m: 500, and 10 m:10M.

AC Servomotor/Drive G5-series

Symbol		Nar	ne		Connected to		Model
	on Cables			For FQM1-MMA22 (Analog output) For FQM1-MMP22 (Pulse train output)	General-purpose I/O (26 pin)	For 2 axis	XW2Z-DDJ-A28 The empty boxes in the model number are for the cable length. The cable can be 0.5, 1, or 2 m long.
(9)	Units/Connection	Connection Cables	Servo Relay Unit Cables for Position Control	For FQM1-MMA22 (Analog output)	Special I/O (40 pin)	For 2 axis	XW2Z-DDJ-A31 The empty boxes in the model number are for the cable length. The cable can be 0.5, 1, or 2 m long.
	Servo Relay Ur		Units	For FQM1-MMP22 (Pulse train output)	Special I/O (40 pin)	For 2 axis	XW2Z-DDJ-A30 The empty boxes in the model number are for the cable length. The cable can be 0.5, 1, or 2 m long.
(10)	(10) General-purpose Control Cables with Connector on One End			Cables for General-purpose Controllers		R88A-CPG S The empty boxes in the model number are for the cable length. The cable can be 0.5, or 1 m long.	
(11)			Connector Terminal Block		ose Controllers	XW2Z-□□]-B24 The empty boxes in the model number are for the cable length. The cable can be 1, or 2 m long.	
(11)	For Connector Terminal Block	Cables	Cable for MECHATROLINK-II Communications			XW2Z-DDJ-B34 The empty boxes in the model number are for the cable length. The cable can be 1, or 2 m long.	
(10)		Connector- Terminal Block Conversion Units		Cable for General- purpose Controllers	M3 screws		XW2D-50G6
(12)				Cable for MECHATROLINK-II Communications	M3 screws		XW2D-20G6

Note: Use the following codes in a for the cable length: 0.5 m: 050, 1 m: 100, 2 m: 200, 3 m: 300, 5 m: 500, and 10 m:10M. However, for General-purpose Control Cables, use "001" for a 1-m cable.

Monitor Connector (for CN5)

Symbol	Name	Lengths	Model
(13)	Analog Monitor Cable	1 m	R88A-CMK001S

Communications Connector (for CN7)

Symbol	Name	Description
(14)	USB communications cable	General purpose USB cable can be used

Note: Use a commercially available USB cable that is shield, equipped with a ferrite core for noise immunity, and Supporting for USB2.0. The Mini B type USB cable can be used.

MECHATROLINK-II Communication Cable

Symbol	Name	Length (L)	Model (OMRON model number)	Yaskawa model number	Description
	MECHATROLINK-II	0.5m	FNY-W6002-A5	JEPMC-W6002-A5-E	(without ring core and USB connector on both ends)
	Communication Cable	1m	FNY-W6002-01	JEPMC-W6002-01-E	
	* Can be connected to R88D-GN and	3m	FNY-W6002-03	JEPMC-W6002-03-E	
	R88D-KN only.	5m	FNY-W6002-05	JEPMC-W6002-05-E	
		0.5m	FNY-W6003-A5	JEPMC-W6003-A5	
(15)	MECHATROLINK-II Communication Cable	1m	FNY-W6003-01	JEPMC-W6003-01	
		3m	FNY-W6003-03	JEPMC-W6003-03	(with ring core and USB connector on both ends)
		5m	FNY-W6003-05	JEPMC-W6003-05	<u> ← L</u> →
		10m	FNY-W6003-10	JEPMC-W6003-10	
		20m	FNY-W6003-20	JEPMC-W6003-20	Core
		30m	FNY-W6003-30	JEPMC-W6003-30	
(16)	MECHATROLINK-II Terminating resistance	_	FNY-W6022	JEPMC-W6022	

EtherCAT Communication Cable

Symbol	Name	Description
(17)	Ethernet Cable	 EtherCAT Communication Cables Use a category 5 or higher cable with double, aluminum tape and braided shielding. Connector (Modular Plug) Specifications Use a category 5 or higher, shielded connector.

External encoder Cables

Symbol	Name	Length (L)	Model	Description
				CN4 with Connectors
(18)	Serial Communications Cable	10m	R88A-CRKE010SR	

Connectors

Connectors	Name	Model		
	Control I/O Connector (General-purpose Input)	R88A-CNU11C		
CN1	Control I/O Connector (MECHATROLINK-II Communications) (EtherCAT Communications)	R88A-CNW01C		
CN2	Encoder Connector	R88A-CNW01R		
CN4	External scale connector	R88A-CNK41L		
CN8	Safety connector	R88A-CNK81S		

Servomotor Connector

Connectors	Name	Connected to	Model
		3,000 r/min, 50 to 750 W	R88A-CNK02R
– M	Motor connector for encoder cable	3,000 r/min, 1 to 5 kW (200 V)/750 W to 5 kW (400 V) 2,000 r/min, 1,000 r/min	R88A-CNK04R
-	Power cable connector	750 W max. (100 V/200 V)	R88A-CNK11A
-	Brake cable connector	750 W max. (100 V/200 V)	R88A-CNK11B

Related Manuals

Please read the relevant manuals of G5-Series	

English Cat. No.	Japanese Cat. No.	Туре	Name
1571	SBCE-357	R88D-KT/R88M-K	G5-SERIES AC SERVOMOTOR AND SERVO DRIVE USER'S MANUAL
1572	SBCE-358	R88D-KN□-ML2/R88M-K	G5-SERIES MECHATROLINK-II Communications AC SERVOMOTOR AND SERVO DRIVE USER'S MANUAL
1573	SBCE-360	R88D-KN□-ECT-R/R88M-K	G5-SERIES EtherCAT Communications for Position Control AC SERVOMOTOR AND SERVO DRIVE USER'S MANUAL
1576	SBCE-365	R88D-KN□-ECT/R88M-K	G5-SERIES EtherCAT Communications AC SERVOMOTOR AND SERVO DRIVE USER'S MANUAL
1577	SBCE-366	R88D-KN□-ECT-L/R88L-EC	G5-SERIES EtherCAT Communications Linear Motor Type LINEARMOTOR AND DRIVE USER'S MANUAL
W487	SBCE-359	CJ1W-NC 81/CJ1W-NC 82	CJ-series Position Control Unit Operation Manual
W446	SBCA-337	CXONE-AL	CX-Programmer Operation Manual
W453	SBCE-375	CXONE-AL D-V	CX-Drive OPERATION MANUAL
W504	SBCA-470	SYSMAC-SE2	Sysmac Studio Version 1 Operation Manual

Terms and Conditions Agreement

Read and understand this catalog.

Please read and understand this catalog before purchasing the products. Please consult your OMRON representative if you have any questions or comments.

Warranties.

- (a) Exclusive Warranty. Omron's exclusive warranty is that the Products will be free from defects in materials and workmanship for a period of twelve months from the date of sale by Omron (or such other period expressed in writing by Omron). Omron disclaims all other warranties, express or implied.
- (b) Limitations. OMRON MAKES NO WARRANTY OR REPRESENTATION, EXPRESS OR IMPLIED, ABOUT NON-INFRINGEMENT, MERCHANTABILITY OR FITNESS FOR A PARTICULAR PURPOSE OF THE PRODUCTS. BUYER ACKNOWLEDGES THAT IT ALONE HAS DETERMINED THAT THE PRODUCTS WILL SUITABLY MEET THE REQUIREMENTS OF THEIR INTENDED USE.

Omron further disclaims all warranties and responsibility of any type for claims or expenses based on infringement by the Products or otherwise of any intellectual property right. (c) Buyer Remedy. Omron's sole obligation hereunder shall be, at Omron's election, to (i) replace (in the form originally shipped with Buyer responsible for labor charges for removal or replacement thereof) the non-complying Product, (ii) repair the non-complying Product, or (iii) repay or credit Buyer an amount equal to the purchase price of the non-complying Product; provided that in no event shall Omron be responsible for warranty, repair, indemnity or any other claims or expenses regarding the Products unless Omron's analysis confirms that the Products were properly handled, stored, installed and maintained and not subject to contamination, abuse, misuse or inappropriate modification. Return of any Products by Buyer must be approved in writing by Omron before shipment. Omron Companies shall not be liable for the suitability or unsuitability or the results from the use of Products in combination with any electrical or electronic components, circuits, system assemblies or any other materials or substances or environments. Any advice, recommendations or information given orally or in writing, are not to be construed as an amendment or addition to the above warranty.

See http://www.omron.com/global/ or contact your Omron representative for published information.

Limitation on Liability; Etc.

OMRON COMPANIES SHALL NOT BE LIABLE FOR SPECIAL, INDIRECT, INCIDENTAL, OR CONSEQUENTIAL DAMAGES, LOSS OF PROFITS OR PRODUCTION OR COMMERCIAL LOSS IN ANY WAY CONNECTED WITH THE PRODUCTS, WHETHER SUCH CLAIM IS BASED IN CONTRACT, WARRANTY, NEGLIGENCE OR STRICT LIABILITY.

Further, in no event shall liability of Omron Companies exceed the individual price of the Product on which liability is asserted.

Suitability of Use.

Omron Companies shall not be responsible for conformity with any standards, codes or regulations which apply to the combination of the Product in the Buyer's application or use of the Product. At Buyer's request, Omron will provide applicable third party certification documents identifying ratings and limitations of use which apply to the Product. This information by itself is not sufficient for a complete determination of the suitability of the Product in combination with the end product, machine, system, or other application or use. Buyer shall be solely responsible for determining appropriateness of the particular Product with respect to Buyer's application, product or system. Buyer shall take application responsibility in all cases.

NEVER USE THE PRODUCT FOR AN APPLICATION INVOLVING SERIOUS RISK TO LIFE OR PROPERTY OR IN LARGE QUANTITIES WITHOUT ENSURING THAT THE SYSTEM AS A WHOLE HAS BEEN DESIGNED TO ADDRESS THE RISKS, AND THAT THE OMRON PRODUCT(S) IS PROPERLY RATED AND INSTALLED FOR THE INTENDED USE WITHIN THE OVERALL EQUIPMENT OR SYSTEM.

Programmable Products.

Omron Companies shall not be responsible for the user's programming of a programmable Product, or any consequence thereof.

Performance Data.

Data presented in Omron Company websites, catalogs and other materials is provided as a guide for the user in determining suitability and does not constitute a warranty. It may represent the result of Omron's test conditions, and the user must correlate it to actual application requirements. Actual performance is subject to the Omron's Warranty and Limitations of Liability.

Change in Specifications.

Product specifications and accessories may be changed at any time based on improvements and other reasons. It is our practice to change part numbers when published ratings or features are changed, or when significant construction changes are made. However, some specifications of the Product may be changed without any notice. When in doubt, special part numbers may be assigned to fix or establish key specifications for your application. Please consult with your Omron's representative at any time to confirm actual specifications of purchased Product.

Errors and Omissions.

Information presented by Omron Companies has been checked and is believed to be accurate; however, no responsibility is assumed for clerical, typographical or proofreading errors or omissions.

Note: Do not use this document to operate the Unit.

OMRON Corporation Industrial Automation Company

Kyoto, JAPAN

Contact : www.ia.omron.com

Regional Headquarters

OMRON EUROPE B.V. Wegalaan 67-69, 2132 JD Hoofddorp The Netherlands Tel: (31) 2356-81-300 Fax: (31) 2356-81-388

OMRON ASIA PACIFIC PTE. LTD. 438B Alexandra Road, #08-01/02 Alexandra Technopark, Singapore 119968 Tel: (65) 6835-3011 Fax: (65) 6835-3011
 OMRON ELECTRONICS LLC

 2895 Greenspoint Parkway, Suite 200

 Hoffman Estates, IL 60169 U.S.A.

 Tel: (1) 847-843-7900

 Fax: (1) 847-843-7787

OMRON (CHINA) CO., LTD. Room 2211, Bank of China Tower, 200 Yin Cheng Zhong Road, PuDong New Area, Shanghai, 200120, China Tel: (86) 21-6023-0333 Fax: (86) 21-5037-2388 Authorized Distributor:

©OMRON Corporation 2009-2023 All Rights Reserved. In the interest of product improvement, specifications are subject to change without notice. CSM_29_28 Cat. No. I815-E1-16 0623 (1109)